

RM of Hoodoo October 9, 2024 - Regular - 08:00 AM

1	Call To Order
2	Conflict of Interest
3	Approval of Agenda
4	Adoption of Minutes September 11, 2024 draft meeting minutes
5	Notice of Proclamations
6	Presentations and Recognitions
7 7.1	Public Hearings
8 8.1	Delegations 9:30 a.m Wakaw SCC - New School Committee member request
9 9.1 9.2 9.3	Communications Cudworth Childcare Centre - Donation request Shrine request to donate custom work/gravel St. Michael's Parish - donation request - annual bazaar
10 10.1 10.2 10.3 10.4 10.5	Reports of Administration Foreman's Report - 8:15 a.m. Administrator Report Assistant Administrator/Development Report Bylaw enforcement report Financial Reports
	September 2024 bank reconciliation
	September 2024 financial - summary September 2024 financial - detailed
10.6	 September 2024 financial - detailed List of Accounts for Approval

10.6.1 10.7	Additional payments for approval Admin information reports - repairs & maintenance, fuel, septic hauler summary
11	Reeve & Councilors Forum
12 12.1	Unfinished Business C. Eichinger - gravel on road
13 13.1 13.1.1 13.1.2 13.1.3 13.1.4 13.2 13.3 13.3.1 13.3.2 13.4 13.5 13.6 13.7 13.8 13.9 13.10 13.11 13.12 13.13	New Business Discretionary Use Applications - October 9, 2024 meeting Discretionary Use Application - Seacan - 5311A Osze Beach Drive Discretionary Use Application - Seacan - 5326A Osze Beach Drive Discretionary Use Application - Seacan - 5335A Osze Beach Drive Discretionary Use Application - Home Based Business - PT SE 09 43 25 W2 (Conservation District) New volunteer FF - Jaedyn Rudichuk 2023 list of land in arrears - rescind & update resolution Rescind motion - 2024-352 2023 tax arrears - tax enforcement Bylaw enforcement - appoint bylaw officer, training Tax on improvement under 100 sq ft - bunkhouses; seacans on storage lots L. Olexsyn - additional driveway into yard request Balone Beach storage lots - lots 1 - 3 access Lyle Pasieka - water issue - NW 31 42 26 W2 Custom work charge - finding property pins Hegedus - subdivision - RM approval Storage lot renewal - tentative ideas Noise Bylaw Work Alone Policy
14 14.1	Bylaws Bylaw 9 of 2024 - ZBA - Zoning Map Amendment - Hegedus
14.1.1 14.1.2 14.3 14.3.1 14.3.2	 Bylaw 9 of 2024 - ZBA - Zoning Map Amendment - Hegedus Second Reading Third Reading Bylaw 15, 2024 - Noise Bylaw Bylaw 15, 2024 - Noise Bylaw First Reading Second Reading
14.3.3 14.3.4	Waiver Third Reading
15	Committee of the Whole - In Camera
16	Reconvene to Council
17	Public Forum
18	Date of Next Meeting

19 Adjournment



RM of Hoodoo

Meeting Minutes

September 11, 2024 - Regular - 08:00 AM

ATTENDANCE:

Reeve Derreck Kolla Div. 4 **Donavin Reding** Div. 1 Hal Diederichs Div. 5 Bruce Cron * Eugene Jungwirth * Div. 2 Div. 6 Darren McConnell Reg Wedewer

Div. 3 * absent

Administrator: Fay Stewart

1. **Call To Order**

A quorum being present, Reeve Kolla called the Regular Meeting of Council to order at 7:02 a.m.

Conflict of Interest

None declared.

Resolution No: 2024-371

3. **Approval of Agenda**

Moved By: Hal Diederichs

That the agenda be adopted as amended.

Carried

Adoption of Minutes 4.

Resolution No: 2024-372

4.1 Regular meeting minutes - August 14, 2024

Moved By: Reg Wedewer

That the August 14, 2024, Regular Meeting minutes be approved as amended.

Carried

Resolution No: 2024-373

4.2 Public Hearing Minutes - August 14, 2024

Moved By: Reg Wedewer

That the minutes of the public hearing meeting held on August 14, 2024, be approved as presented.

Carried

- 5. **Notice of Proclamations**
- **Presentations and Recognitions** 6.
- 7. **Public Hearings**
- 8. **Delegations**
- 9. Communications
- 9.1 C. Eichinger

Councillor Diederichs to go look at this road/area and report back to Council.

10. Reports of Administration

Resolution No: 2024-374

10.1 Foreman's Report

Moved By: Donavin Reding

That the outside crew work plan report be accepted as presented.

Carried

Resolution No: 2024-376

10.2 Administrator Report

Moved By: Hal Diederichs

That the report from the CAO be accepted as presented.

Carried

Resolution No: 2024-375

10.2.1 REACT recycle bins - RM of Hoodoo yard

Moved By: Darren McConnell

That REACT recycle bins be placed at the RM Shop yard site, to be evaluated after six

months.

Resolution No: 2024-377

10.3 Assistant Administrator/Development Report

Moved By: Reg Wedewer

That the report from the Assistant Administrator be accepted as presented.

Carried

10.4 Bylaw enforcement report

None presented.

Resolution No: 2024-378

10.5 Financial Reports

Moved By: Donavin Reding

That the financial reports and bank reconciliation for August 2024 be approved.

Carried

Resolution No: 2024-379

10.6 List of Accounts for Approval

Moved By: Darren McConnell

That the list of accounts for payment of \$1,389,818.72 be approved.

Carried

10.6.1 Additional payments for approval

None presented.

10.7 Admin information reports - repairs & maintenance, fuel, septic hauler summary

None presented.

11. Reeve & Councilors Forum

12. Unfinished Business

13. New Business

Resolution No: 2024-380

13.1 New junior fire fighters to be appointed - Justin Malyk, Tanner Roberts

Moved By: Hal Diederichs

That Justin Malyk and Tanner Roberts be appointed as volunteer firefighters to the Wakaw/Hoodoo Fire Department.

Carried

13.2 Basketball hoop - Cudsaskwa - road allowance

Resolution No: 2024-381

13.3 3500 West Nickorick - update

Moved By: Reg Wedewer

That the RM is willing to enter into the process of subdividing out a portion of ISC parcel #132832199 and dedicating it as road allowance, provided that the owner of 3500 West Nickorick agrees to pay for half of the surveying and subdivision costs and all related costs thereto.

Carried

13.4 Retaining wall on MR

Resolution No: 2024-382

13.5 SGI Grant - Speed Signs

Moved By: Donavin Reding

That Administration is directed to apply for 15 digital speed signs to be placed throughout the subdivisions surrounding Wakaw Lake in hopes to reduce traffic speeds through the SGI Traffic Safety Grant.

Carried

Resolution No: 2024-383

13.5.1 SGI Grant - Letter of support

Moved By: Donavin Reding

That Reeve Kolla sign the Letter of Support for the SGI Traffic Safety Grant.

Carried

13.6 Reeve Derreck Kolla declared conflict and left Council chambers at 8:55 a.m. Deputy Reeve Donavin Reding assumed the Chair.

Resolution No: 2024-384

13.7 Minor Variance Request - 17 01 68PA15104 (Schitka Beach)

Moved By: Darren McConnell

That the application for a minor variance of 10% for the structure of a garage at Lot 17 Blk 1 Plan No. 68PA15104 be approved and that administration notify abutting property owners of the decision by registered mail.

Carried

13.8 Reeve Derreck Kolla returned to Council chambers and assumed the Chair at 8:57 a.m.

14. Bylaws

Resolution No: 2024-385

15. Committee of the Whole - In Camera

Moved By: Derreck Kolla

That Council move to Committee of the Whole-in camera at 8:58 a.m. to discuss legal according to the Municipalities Act Sec 120.

Carried

16. Reconvene to Council

Reeve Kolla reconvened the meeting at 9:18 a.m.

17. Public Forum

18. Date of Next Meeting

October 9th, 2024

Resolution No: 2024-386

19. Adjournment

Moved By: Derreck Kolla

That this meeting be adjourned at 9:19 a.m.

Carried

Certified Correct

Reeve Administrator

Attachments

August 2024 financial - detailed

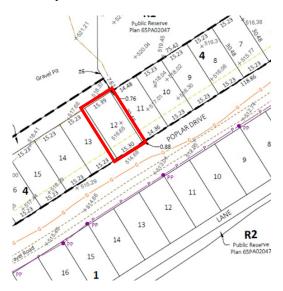
List of Accounts for Approval - \$1,389,818.72



Public notice is hereby given that the Council of the RM of Hoodoo No. 401 intends to review and make a decision on a discretionary use development permit application as per the regulations of the RM of Hoodoo No. 401 Zoning Bylaw No.14 of 2018, as amended.

INTENT The proposed discretionary use within the Storage District (SD) is in the form of an application for a seacan.

AFFECTED LANDS The proposed developments are on lands legally described as Storage Lot 12 Block 4 (5311A Osze Beach Drive) which are shown as the red area on the map below. There is a larger map at the RM office that is also available for inspection.



REASON The reason for this notice is to allow any members of the public to review and comment on the discretionary use development permit application prior to Council making a decision.

PUBLIC INSPECTION Any person may inspect the proposed discretionary use development permit application at the RM of Hoodoo No. 401 office located in Cudworth at 525-2nd Ave. during regular office hours – 9:00 a.m. to 12:00 p.m. and 1:00 p.m. to 4:00 p.m.

PUBLIC PARTICIPATION Council will provide the public with an opportunity to comment on the discretionary use on October 9, 2024, at 9:00 a.m. at the RM of Hoodoo office located at 525- 2nd Ave., Cudworth, SK.

Issued at the RM of Hoodoo No. 401 on September 23, 2024.



Public notice is hereby given that the Council of the RM of Hoodoo No. 401 intends to review and make a decision on a discretionary use development permit application as per the regulations of the RM of Hoodoo No. 401 Zoning Bylaw No.14 of 2018, as amended.

INTENT The proposed discretionary use within the Storage District (SD) is in the form of an application for a seacan.

AFFECTED LANDS The proposed developments are on lands legally described as Storage Lot 08 Block 05 (5326A Osze Beach Drive) which are shown as the red area on the map below. There is a larger map at the RM office that is also available for inspection.



REASON The reason for this notice is to allow any members of the public to review and comment on the discretionary use development permit application prior to Council making a decision.

PUBLIC INSPECTION Any person may inspect the proposed discretionary use development permit application at the RM of Hoodoo No. 401 office located in Cudworth at $525-2^{nd}$ Ave. during regular office hours -9:00 a.m. to 12:00 p.m. and 1:00 p.m. to 4:00 p.m.

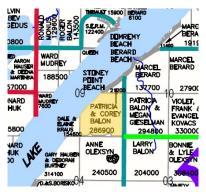
PUBLIC PARTICIPATION Council will provide the public with an opportunity to comment on the discretionary use on October 9, 2024, at 9:05 a.m. at the RM of Hoodoo office located at 525- 2nd Ave., Cudworth, SK.

Issued at the RM of Hoodoo No. 401 on September 23, 2024.



Public notice is hereby given that the Council of the RM of Hoodoo No. 401 intends to review and make a decision on a discretionary use development permit application as per the regulations of the RM of Hoodoo No. 401 Zoning Bylaw No.14 of 2018, as amended.

INTENT The proposed discretionary use within the Conservation District (CD) is in the form of an application for a Boat Winterizing Home-Based Business.



AFFECTED LANDS The proposed developments are on lands legally described as PT SE 09-43-25 W2 which are shown as the red area on the map below. There is a larger map at the RM office that is also available for inspection.

REASON The reason for this notice is to allow any members of the public to review and comment on the discretionary use development permit application prior to Council making a decision.

PUBLIC INSPECTION Any person may inspect the proposed discretionary use development permit application at the RM of Hoodoo No. 401 office located in Cudworth at 525-2nd Ave. during regular office hours – 9:00 a.m. to 12:00 p.m. and 1:00 p.m. to 4:00 p.m.

PUBLIC PARTICIPATION Council will provide the public with an opportunity to comment on the discretionary use on October 9, 2024, at 9:10 a.m. at the RM of Hoodoo office located at 525- 2nd Ave., Cudworth, SK.

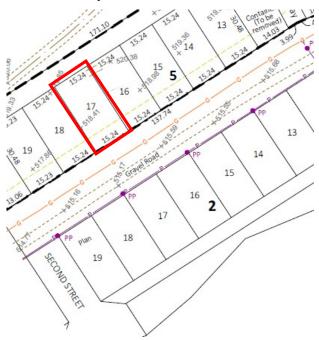
Issued at the RM of Hoodoo No. 401 on September 23, 2024.



Public notice is hereby given that the Council of the RM of Hoodoo No. 401 intends to review and make a decision on a discretionary use development permit application as per the regulations of the RM of Hoodoo No. 401 Zoning Bylaw No.14 of 2018, as amended.

INTENT The proposed discretionary use within the Storage District (SD) is in the form of an application for a seacan.

AFFECTED LANDS The proposed developments are on lands legally described as Storage Lot 17 Block 05 (5335A Osze Beach Drive) which are shown as the red area on the map below. There is a larger map at the RM office that is also available for inspection.



REASON The reason for this notice is to allow any members of the public to review and comment on the discretionary use development permit application prior to Council making a decision.

PUBLIC INSPECTION Any person may inspect the proposed discretionary use development permit application at the RM of Hoodoo No. 401 office located in Cudworth at 525-2nd Ave. during regular office hours – 9:00 a.m. to 12:00 p.m. and 1:00 p.m. to 4:00 p.m.

PUBLIC PARTICIPATION Council will provide the public with an opportunity to comment on the discretionary use on October 9, 2024, at 9:15 a.m. at the RM of Hoodoo office located at 525- 2nd Ave., Cudworth, SK.

Issued at the RM of Hoodoo No. 401 on September 23, 2024.

Date Printed 10/03/2024 11:31 AM

Page 1

Conexus Chequing

For Ending Date 09/30/2024

110-110-120 - Cash - Bank - Demand

GL Balance to 09/30/2024

1,845,461.58

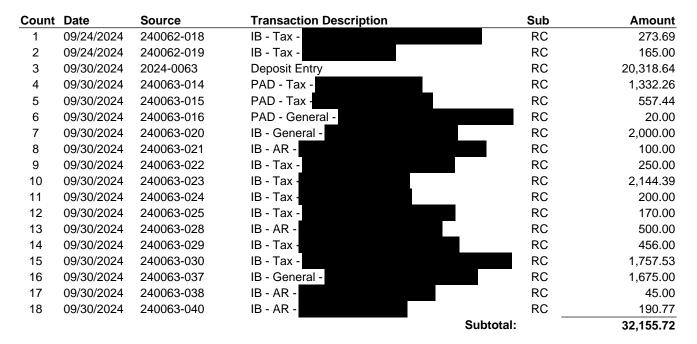
Service Charges: -131.95
Interest Charges: 0.00
Interest Revenue: 7,276.33

Adjusted Book Balance 1,852,605.96

Bank Statement Balance:

1,956,167.68

Deposits in Transit



Outstanding Payments

Count	Date	Source	Transaction Description	Sub	Amount
1	08/12/2024	Ch 29799	Reaser, Robert	AP	-94.75
2	09/09/2024	Ch 29851	Fehr, Courtney	AP	-500.00
3	09/27/2024	Oth 09-11	MEPP	AP	-5,664.20
4	09/30/2024	Ch 29864	Pfeiffer, Ashley	AP	-500.00
5	09/30/2024	Ch 29865	St. Louis C & D	AP	-654.39
6	09/30/2024	Ch 29866	St. Paul's R.C.S.S.D. No. 20	AP	-805.94
7	09/30/2024	Oth 09-12	Collabria	AP	-495.77
8	09/30/2024	Oth 09-13	Horizon School Division #205	AP	-80,456.67
9	09/30/2024	Oth 09-14	MEPP	AP	-5,613.74
10	09/30/2024	Oth 09-15	Receiver General	AP	-20,494.81
11	09/30/2024	Oth 09-16	Sask Energy	AP	-245.64
12	09/30/2024	Oth 09-17	Sask Municipal Hail Insurance	AP	-16,651.44

R.M. OF HOODOO Bank Reconciliation - Detailed

Date Printed 10/03/2024 11:31 AM

10/03/2024 11:31 AM Page 2

Conexus Chequing	
For Ending Date 09/30/2024	

13	09/30/2024	Oth 09-18	Sask Power	AP	-834.35
14	09/30/2024	Oth 09-19	Sask Tel	AP	-847.35
15	09/30/2024	Oth 09-20	SaskWater	AP	-1,835.31
16	09/30/2024	Oth 09-21	WCB	AP	-23.08
				Subtotal:	-135,717.44

Total Uncleared: -103,561.72

Adjusted Bank Balance	1,852,605.96
-----------------------	--------------

Notes

R.M. OF HOODOO

Summary of account balances As at September 30, 2024

<u>Cash</u>	30-Sep-24	31-Aug-24	Change	
Chequing account	1,852,605.96	1,568,633.82	283,972.14	
Dedicated Lands	137,358.49	136,854.19	504.30	
Reserve	1,747,260.76	1,740,845.86	6,414.90	
Hamlet Reserve	137,195.95	136,692.25	503.70	
	3,874,421.16	3,583,026.12	291,395.04	

Accounts receivable - ger	<u>neral</u>	SEPTEMBER	AUGUST	Change	
Category	Current	Arrears	Total	Total	
Building Permits	436.00	78.75	514.75	619.75	(105.00)
Custom Work	11,142.77	2,587.39	13,730.16	13,881.60	(151.44)
Fire Agreements	-	-	-	-	-
Fire Calls	19,970.56	316,249.69	336,220.25	347,226.65	(11,006.40)
General	7.50	10,489.85	10,497.35	29,541.30	(19,043.95)
Sale of Gravel	-	839.90	839.90	827.65	12.25
Office Services	-	(3,000.00)	(3,000.00)	-	(3,000.00)
Water Sales	109,920.11	21,859.66	131,779.77	42,670.23	89,109.54
Well Key Receipts	-	399.00	399.00	399.00	-
Sewage	4,000.00	26,000.00	30,000.00	30,500.00	(500.00)
	145,476.94	375,504.24	520,981.18	465,666.18	55,315.00

Taxes receivable	* negative indicate	s prepayment			SEPTEMBER	AUGUST	Change
Taxing Authority	Current	Arrears	Total taxes	Interest	Total outstanding	Total outstanding	
100 - Municipal (Ag)	205,615	20,577	226,192	1,852	228,043	293,752	(65,708)
101 - Municipal (Lake)	178,055	12,510	190,565	1,124	191,689	275,895	(84,205)
102 - Municipal (Ag)	225,644	3,028	228,672	273	228,945	267,087	(38,142)
103 - Balone Hamlet	4,266	916	5,181	82	5,264	7,568	(2,304)
104 - Cudsaskwa Hamlet	21,295	4,707	26,002	424	26,425	39,876	(13,451)
Total Municipal	634,876	41,737	676,612	3,755	680,367	884,177	(203,811)
200 - Horizon	219,705	17,690	237,395	1,592	238,987	316,037	(77,050)
202 - PSSD	162	-	162	-	162	162	-
203 - St. Paul's	1,428	2,370	3,798	213	4,011	4,793	(782)
300 - NCRPA	-	-	-	-	-	-	-
400 - Hail	143,781	1,193	144,974	107	145,081	162,606	(17,524)
500 - St. Louis C&D	1,205.87	-	1,206	-	1,206	1,896	(691)
501 - Reynaud C&D	-	-	-	-	-	-	-
700 - Tax enforcement		15,113	15,113	488	15,601	10,519	5,081
	1,001,156	78,103	1,079,259	6,155	1,085,415	1,380,191	(294,777)

<u>Loans</u>	Outstanding		
	SEPTEMBER	AUGUST	Change
Scraper loan	170,542.39	179,271.19	(8,728.80)
Gravel land loan	296,480.51	303,780.72	(7,300.21)
Excavator loan	73,197.81	81,791.38	(8,593.57)
777 Debenture	414,087.23	414,087.23	-
	954,307.94	978,930.52	(24,622.58)

Statement of Financial Activities - DetailedFor the Period Ending September 30, 2024

						Prior year
	Current	Year To Date	Budget	Variance	<u></u>	total
REVENUES						
TAXATION						
Municipal Taxes						
General Municipal Levy		1,953,932	1,954,041	(109)	0.0-	1,874,093
General Municipal Levy-Resort Abatements and Adjustments		1,069,024 (33,515)	1,081,234 (34,692)	(12,210) 1,177	1.1- 3.4	1,014,600 (34,181)
Discount on Municipal Tax - Propert	(5,349)	(90,271)	(97,500)	7,229	7.4	(96,618)
Discount on Municipal Tax - Resort	(4,198)	(48,777)	(52,300)	3,523	6.7	(47,845)
_	(9,547)	2,850,393	2,850,783	(390)	0.0-	2,710,049
Trailer License Fees Trailer License Fees		4,372	4,372			4,312
Penalties on Tax Arrears	0	4,372	4,372	0	0.0	4,312
Penalty on Mun Taxes Arrears - Pro	338	4,749	4,500	249	5.5	4,724
Penalty on Mun Taxes Arrears-Resc	311	4,366	3,500	866	24.7	3,241
_	649	9,115	8,000	1,115	13.9	7,965
TOTAL TAXATION:	(8,898)	2,863,880	2,863,155	725	0.0	2,722,326
FEES AND CHARGES						
Custom Work F&C - Custom Work		18,018	20,700	(2,682)	13.0-	41 466
F&C - Custom Work						41,466
Sale of Supplies and Gravel	0	18,018	20,700	(2,682)	13.0-	41,466
F&C - Sale of Gravel		2,172	34,000	(31,828)	93.6-	44,106
Gravel Extraction Fees		148	2,500	(2,352)	94.1-	2,164
F&C - Sale of Supplies - Office	326	1,198	2,000	(802)	40.1-	2,239
F&C - Sale of Supplies - Calcium Ch		8,660	7,700	960	12.5	5,520
F&C - Utility Lot Leases		35,394	45,000	(9,606)	21.4-	55,982
F&C - Utility Lot Lease - Osze	168,000	198,450	370,000	(171,550)	46.4-	
F&C - Utility Lot Lease - Bonne Mad F&C - Expense Recovery	8,000	27,000 15	30,000	(3,000) 15	10.0-	28,124
— —	476 226		404 200			
Rentals	176,326	273,037	491,200	(218,163)	44.4-	138,135
F&C - Maruschak Lease		2,500	2,500			2,500
F&C - NCRPA	3,000	27,000	65,500	(38,500)	58.8-	59,551
_	3,000	29,500	68,000	(38,500)	56.6-	62,051
Policing and Fire Fees	-,		,	(==,===,		,
F&C - Fire Agreements		113,705	110,955	2,750	2.5	111,300
F&C - Fire Fees - Cudworth	2,595	111,776	86,309	25,467	29.5	113,342
F&C - Fire Fees - Wakaw	4,071	91,592	181,759	(90,167)	49.6-	198,738
	6,666	317,073	379,023	(61,950)	16.3-	423,380
Licenses and Permits F&C - Dev't & Disc Use Permits - Ru		1,600	2,000	(400)	20.0-	15,194
F&C - Building Permits - Rural		5,071	5,000	(400) 71	1.4	15,194
F&C - Dev't & Disc Use Permits - La	3,200	5,900	4,000	1,900	47.5	13,787
F&C - Building Permits - Lake	220	6,272	15,000	(8,728)	58.2-	-, -
	3,420	18,843	26,000	(7,157)	27.5-	28,981
Other	0,0	10,010		(1,101)		
Tax Certificate						
F&C - Tax Certificate	125	1,875	2,400	(525)	21.9-	2,400
	125	1,875	2,400	(525)	21.9-	2,400
Tax Enforcement						
Tax Enforcement	4,980	11,887	15,000	(3,113)	20.8-	15,212
Total Tax Enforcement:	4,980	11,887	15,000	(3,113)	20.8-	15,212
General Office Services Provided						
F&C - Appeal Fees		50		50		
	0	50	0	50	0.0	0
Pound Fees						
F & C - Hay land rent		13,340	13,000	340	2.6	11,270
	0	13,340	13,000	340	2.6	11,270

R.M. OF HOODOO **Statement of Financial Activities - Detailed**For the Period Ending September 30, 2024

	Current	Year To Date	Budget	Variance	%	Prior year total
=	5,105	27,152	30,400	(3,248)	10.7-	28,882
TOTAL FEES AND CHARGE	194,517	683,623	1,015,323	(331,700)	32.7-	722,895
	•	003,023	1,013,323	(331,700)	32.1-	122,033
Road Maintenance and Restoration A M&D - Road Maintenance Fees		17,094	20,000	(2,906)	14.5-	16,647
- Wad Wallitellance Lees	0	17,094	20,000	(2,906)	14.5-	16,647
Public Reserve M&D - Public Reserve	Ū	17,034	20,000	(2,300)	14.0-	11,991
	0	0	0	0	0.0	11,991
TOTAL MAINTENANCE AND	0	17,094	20,000	(2,906)	14.5-	28,638
UTILITIES						
Water Hoodoo Water Station Sales - Cudw	F7 C04	400,000	407.000	40.000	40.0	444.004
Hoodoo Water Station Sales - Cudw Hoodoo Water Station Sales-Wakay	57,604 49,970	126,289 157,683	107,000 180,000	19,289 (22,317)	18.0 12.4-	114,204 171,771
Water - Waterhauler License Fee	10,070	(1,500)	100,000	(1,500)		,
Water - Water Fob Sales	270	750	500	250	50.0	1,080
Water - Well Key Receipts		150	4,600	(4,450)	96.7-	2,900
Sewer	107,844	283,372	292,100	(8,728)	3.0-	289,955
Sewer - Charges - North		19,015	19,015			10,015
Sewer - Charges - South Sewer - Interest Charges		23,500	24,000	(500)	2.1-	23,500 (25)
	0	42,515	43,015	(500)	1.2-	33,490
TOTAL UTILITIES:	107,844	325,887	335,115	(9,228)	2.8-	323,445
UNCONDITIONAL TRANSFERS Unconditional Transfers Unconditional - (Revenue Sharing) Unconditional - Balone Unconditional - Cudsaskwa Unconditional - Road Preservation Unconditional - Other	0	137,355 4,204 11,343 272 1,000	274,693 4,204 11,343 272 1,000 291,512	(137,338)	50.0-	227,779 3,824 10,058 272 6,332 248,265
TOTAL UNCONDITIONAL TF	0	154,174	291,512	(137,338)	47.1-	248,265
CONDITIONAL GRANTS Provincial Conditional - Prov - Other Conditional - Prov - New Deal Conditional - Prov - RIRG		21,668 	5,000 21,668 ———————————————————————————————————	(5,000) (1) (5,000)	100.0-	5,000 45,495 244,645 295,140
Local	v	21,000	20,000	(0,000)	10.0	200,140
Conditional - Local - Pest Control —		3,870	3,870			3,690
_	0	3,870	3,870	0	0.0	3,690
TOTAL CONDITIONAL GRAI	0	25,538	30,538	(5,000)	16.4-	298,830
GRANTS IN LIEU OF TAXES Provincial						
GIL - Provincial	488	2,432	2,500	(68)	2.7-	2,355
	488	2,432	2,500	(68)	2.7-	2,355
TOTAL GRANTS IN LIEU OF	488	2,432	2,500	(68)	2.7-	2,355
CAPITAL ASSET PROCEEDS Capital Asset Proceeds GG - Land Sales - Gain/Loss						16,613
PS- Sale of Machinery/Egmt - Gain/	40,541	5,000 40,541	5,000	40,541		(7,617)
TS - Sale of Machinery/Eqmt - Gain,		40,541		<u> </u>		
	40,541	45,541	5,000	40,541	810.8	8,996
TOTAL CAPITAL ASSET PR	40,541	45,541	5,000	40,541	810.8	8,996

R.M. OF HOODOO

Report Date 10/03/2024 11:54 AM

Statement of Financial Activities - DetailedFor the Period Ending September 30, 2024

					Prior year
Current	Year To Date	Budget	Variance	%	total
SIONS					
15,108	99,169	150,000	(50,831)	33.9-	124,345
		44,475	(44,475)	100.0-	44,474
					123,174
		2,425	(2,425)	100.0-	2,411
15,108	99,169	196,900	(97,731)	49.6-	294,404
15,108	99,169	196,900	(97,731)	49.6-	294,404
					19,361
0	0	0	0	0.0	19,361
0	0	0	0	0.0	19,361
349,600	4,217,338	4,760,043	(542,705)	11.4-	4,669,515
	15,108 15,108 15,108 0 0	15,108 99,169 15,108 99,169 15,108 99,169 0 0 0 0	15,108 99,169 150,000 44,475 2,425 15,108 99,169 196,900 15,108 99,169 196,900	15,108 99,169 150,000 (50,831) 44,475 (44,475)	SSIONS 15,108 99,169 150,000 (50,831) 33.9-(44,475) 100.0-(47,731) 49.6-(44,475) 100.0-(47,731) 49.6-(44,475) 100.0-(47,731) 49.6-(44,475) 100.0-(47,731) 49.6-(44,475) 100.0-(47,731) 49.6-(44,475) 100.0-(47,731) 49.6-(44,475) 100.0-(47,731) 49.6-(44,475) 100.0-(47,731) 49.6-(47,475) 100.0-(47,475)

R.M. OF HOODOO **Statement of Financial Activities - Detailed**For the Period Ending September 30, 2024

		0 .	·			Ü
	Current	Year To Date	Budget	Variance	%	Prior year total
EXPENDITURES						
GENERAL GOVERNMENT SERVICES Wages & Benefits Wages						
GG - Council - Indemnity - Council r		3,150	26,500	23,350	88.1	22,050
	0	3,150	26,500	23,350	88.1	22,050
GG - Council - Admin meetings	6 624	64.254	4,700	4,700	100.0	4,261
GG - Salaries - Administrator GG - Salaries - Assistant	6,631 7,014	64,251 80,453	80,500 98,500	16,249 18,047	20.2 18.3	134,616 96,546
GG - Salaries - Disability Wages						22,207
	13,645	147,854	210,200	62,346	29.7	279,680
Benefits		(4.40)	0.500	0.040	400.0	= 400
GG - Council - Benefits		(146)	6,500	6,646		5,492
	0	(146)	6,500	6,646	102.3	5,492
GG - Benefits - Administrator		4,316	4,800	484	10.1	6,147
GG - Benefits - Worker Compensation GG - Benefits - Assistant		19,789 8,527	7,100	(19,789) (1,427)	20.1-	4,910
	0	32,486	18,400	(14,086)	76.6-	16,549
		· 				
Professional/Contract Services	13,645	180,340	228,600	48,260	21.1	296,229
GG - Cont Legal			10,000	10,000	100.0	9,647
GG - Cont Audit/Accounting		11,236	11,236			10,805
GG - Cont Assessment - SAMA		36,998	39,807	2,809	7.1	40,367
GG - Cont Advertising		4.070	3,300	3,300	100.0	1,812
GG - Cont Printing RM Maps GG - Council - Meeting/Travel/Meals	25	1,072 1,476	750 5,000	(322) 3,524	43.0- 70.5	1,436 3,751
GG - Counc Convention+Training	25	1,470	3,000	3,000	100.0	2,607
GG - Admin Training, Travel & Me		954	4,500	3,546	78.8	3,973
GG - Admin - OH&S		396	•	(396)		,
GG - Admin - NCRPA	2,664	36,995	64,400	27,405	42.6	58,260
GG - Cont Insurance - General &	1,046	32,520	29,000	(3,520)	12.1-	23,063
GG - Cont Memberships & Subsci		7,711	9,000	1,289	14.3	8,700
GG - Cont Communications		73	7,700	7,627	99.1	6,983
GG - Cont Tax Enforcement/Colle GG - Cont Elections	349	6,907 349	15,000 1,650	8,093 1,301	54.0 78.9	15,212 796
GG - Cont Elections GG - Cont Bank Charges	155	1,315	2,200	885	40.2	2,172
	4,239	138,002	206,543	68,541	33.2	189,584
Utilities GG - Utility - Telephone	406	3,746	6,600	2,855	43.3	7,154
GG - Utility - Office	224	3,359	5,100	1,741	34.1	4,858
Maintenance, Material and Supplies	630	7,105	11,700	4,595	39.3	12,012
GG - Maint Postage	53	4,083	8,000	3,917	49.0	4,703
GG - Maint Office Supplies	224	11,392	17,000	5,608	33.0	13,881
GG - Maint Staff & public appr., do	119	4,032	5,600	1,568	28.0	6,280
GG - Maint Elevator/Scale		80	3,183	3,103	97.5	3,183
GG - Maint Office Repairs & Main GG - Main - Office Renovations	718	5,538	8,820	3,282	37.2	9,503 4,531
	1,114	25,125	42,603	17,478	41.0	42,081
Grants and Contributions GG - Grants and Contributions		1,700	4,000	2,300	57.5	12,700
	0	1,700	4,000	2,300	57.5	12,700
Capital Expenditures GG - Amort - Bldgs/Impr & Eng Stru			6,599	6,599	100.0	6,599
GG - Amort - Office & Information To			676	676	100.0	959
Interest	0	0	7,275	7,275	100.0	7,558
GG - Bank Charges Line of Credit		179		(179)		1,845
Allowance for Uncollectibles	0	179	0	(179)	0.0	1,845
GG - Allowance for Uncollectibles			1,500	1,500	100.0	
	0	0	1,500	1,500	100.0	0

Report Date 10/03/2024 11:54 AM

R.M. OF HOODOO **Statement of Financial Activities - Detailed**For the Period Ending September 30, 2024

Page 5

						Prior year
	Current	Year To Date	Budget	Variance	<u> </u>	total
Other GG - Non Expenditure Payments			2,500	2,500	100.0	
— —	0	0	2,500	2,500	100.0	0
TOTAL GENERAL GOVERN			504,721	152,270	30.2	562,009
	·	,	·	·		ŕ
PROTECTIVE SERVICES POLICE PROTECTION						
Professional/Contractual Services						
PS - Police - Justice Requisition		47,444	47,444			46,111
PS - Police - Bylaw Enforcement Of		1,712	16,000	14,288	89.3	13,303
	0	49,156	63,444	14,288	22.5	59,414
TOTAL POLICE PROTECTIC	0	49,156	63,444	14,288	22.5	59,414
FIRE PROTECTION						
Wages and Benefits						
Wages						
PS-Fire-Administration	59	5,533	11,200	5,667	50.6	5,443
PS - Fire - Joint Fire Chief	3,673	77,264	91,012	13,748	15.1	37,932
PS - Fire - Salaries Cudworth	202	1,472	10,000	8,528	85.3	20,628
PS - Fire - Salaries Wakaw	382	2,578	12,000	9,422	78.5	32,040
PS - Fire - Training - Cudworth		691 504	21,534	20,843	96.8	16,341
PS - Fire - Training - Wakaw		591	21,534	20,943	97.3	7,795
PS - Fire - Admin - \$11/site			9,328	9,328	100.0	9,185
	4,114	88,129	176,608	88,479	50.1	129,364
Professional/Contractual Comicas	4,114	88,129	176,608	88,479	50.1	129,364
Professional/Contractual Services PS - Fire - EMS Contract - 911		1,604	1,604			1,404
PS - Fire - Contracted Services		5,695	10,000	4,305	43.1	10,628
PS - Fire - Contracted Services		5,695 425	500	4,305 75	43.1 14.9	377
PS - Fire - Travel & Meals - Cudwor		300	500	200	40.0	439
PS - Fire - Insurance - Cudworth		1,450	2,950	1,500	50.8	2,771
PS - Fire - Insurance - Wakaw		1,400	2,000	2,000	100.0	1,610
 Utilities	0	9,474	17,554	8,080	46.0	17,229
PS - Fire - Communication - Cudwo	13	4,596	15,215	10,619	69.8	8,354
PS - Fire - Communication - Wakaw	13	2,589	10,611	8,022	75.6	4,978
PS - Fire - Storage Fee - Cudworth	13	2,503	14,000	14,000	100.0	14,000
PS - Fire - Storage Fees - Wakaw			18,000	18,000	100.0	18,000
	26	7,185	57,826	50,641	87.6	45,332
Maintenance, Materials and Supplies						
PS - Vehicle/Equip. Repair - Cudwo	609	7,828	18,315	10,487	57.3	18,043
PS - Vehicle/Equip. Repairs - Waka		35,725	22,412	(13,313)	59.4-	11,407
PS - Fire - Oil & Gas - Cudworth	468	4,004	3,500	(504)	14.4-	2,264
PS - Fire - Oil & Gas - Wakaw	192	2,214	5,000	2,786	55.7	4,636
PS - Fire - Materials & Small Tools -		2,237	5,324	3,087	58.0	3,373
PS - Fire - Materials & Small Tools -		1,722	5,324	3,602	67.7	7,119
PS - Fire - Equipment - Cudworth		5,981	19,240	13,260	68.9	24,458
PS - Fire -Equipment - Wakaw ——		12,908	18,440	5,532	30.0	12,070
Capital Expenditures	1,269	72,619	97,555	24,936	25.6	83,370
PS - Fire - Amort - Machinery & Eqn			39,882	39,882	100.0	36,129
Allowance for Uncollectibles	0	0	39,882	39,882	100.0	36,129
PS - Fire - Allow for Uncollect Cudw		4,172	3,500	(672)	19.2-	(503)
PS - Fire - Allow for Uncollect Waka		2,843	5,000	2,157	43.2	1,961
	0	7,015	8,500	1,485	17.5	1,458
TOTAL FIRE PROTECTION:	5,409	184,422	397,925	213,503	53.7	312,882
TOTAL PROTECTIVE SERVI	5,409	233,578	461,369	227,791	49.4	372,296

TRANSPORTATION SERVICES MAINTENANCE Wages & Benefits Wages

R.M. OF HOODOO

Report Date 10/03/2024 11:54 AM

Statement of Financial Activities - DetailedFor the Period Ending September 30, 2024

	0	Van Ta Data	Decidence	Vanianaa	0/	Prior year
	Current	Year To Date	Budget	Variance	<u></u>	total
TS - Maint - Council - Supervision	8,022	7,507	69,000 164,800	61,493	89.1 53.9	67,824
TS - Maint Wages/Benefits TS - Maint Wages - Mowing	6,022 4,527	75,988 12,593	104,000	88,812 (12,593)	55.9	151,610
TS - Maint Salaries - Custom Wor	429	9,229	5,700	(3,529)	61.9-	3,923
_	12,978	105,317	239,500	134,183	56.0	223,357
	•	•	•	,		•
Benefits TS - Maint Benefits - Foreman		6,281		(6,281)		
TS - Maint Benefits - Operators		25,140		(25,140)		
	0	31,421	0	(31,421)	0.0	0
Professional/Osatusetusl Osatiss	12,978	136,738	239,500	102,762	42.9	223,357
Professional/Contractual Services TS - Maint Engineering			2,000	2,000	100.0	
TS - Maint Travel, Meal & Subsist			750	750	100.0	
TS - Maint Rail Line Retention			3,600	3,600	100.0	1,964
TS - Maint Council - Travel & Mea		184	2,400	2,216	92.3	610
TS - Maint SGI Insurance/Vehicle		11,480	22,000	10,520	47.8	19,878
Heller .	0	11,664	30,750	19,086	62.1	22,452
Utilities TS - Maint Utility - Power/Heat	339	9,943	16,000	6,057	37.9	15,007
TS - Maint Utility - Telephone	192	2,246	6,500	4,254	65.4	3,356
		·		· · · · · · · · · · · · · · · · · · ·		
Maintenance, Materials & Supplies	531	12,189	22,500	10,311	45.8	18,363
TS - Maint Materials						669
TS - Maint Shop Supply & Small T	520	6,986	20,000	13,014	65.1	11,302
TS-MaintPersonal Protective Equip		811	3,000	2,189	73.0	2,188
TS - Maint Shop Supplies	7 474	70.050	102 200	05.047	05.4	135
TS - Machinery Repairs - Wages TS - Maint Repair/Parts/Tools	7,474 16,405	76,653 118,100	102,300 115,000	25,647 (3,100)	25.1 2.7-	91,578 88,864
TS - Maint Adminstrative Costs	10,403	899	1,500	601	40.1	95,118
TS - Maint Training		1,048	2,500	1,452	58.1	792
TS - Maint Wages - Admin/misc	5,763	71,893	85,200	13,307	15.6	
TS - Maint Machine Fuel	40,825	155,426	300,000	144,574	48.2	286,106
TS - Maint Machine - Blades		10,386	20,000	9,614	48.1	16,629
TS - Maint Balone Hamlet	15	238	6,190	5,952	96.2	995
TS - Maint Cudsaskwa Hamlet TS - Maint - Resort		28,462 126	49,900 6,800	21,438	43.0 98.1	9,488 38,344
TS - Maint - Resort - Wages	2,608	16,708	28,400	6,674 11,692	41.2	30,344
TS - Maint Gravel/Sand	_,000	228,318	323,000	94,682	29.3	432,512
TS - Maint Gravel - wages	9,089	41,139	77,000	35,861	46.6	
TS - Maint Culverts/Drainage		12,207	30,000	17,793	59.3	26,326
TS - Maint 777 road		8,110	12,200	4,090	33.5	10,215
TS - Maint Dust Control	4.45	5.005	25,000	25,000	100.0	19,699
TS - Maint Road/Street Signs TS - Maint Roads	445	5,935 4,069	5,000	(935)	18.7- 306.9-	7,084 10,279
13 - Mairit Rodus		·	1,000	(3,069)		
Capital Expenditures	83,144	787,514	1,213,990	426,476	35.1	1,148,323
TS - Purchase of Cap Assets - Build		8,450		(8,450)		
TS - Purchase of Cap Assets - Mach		35,000		(35,000)		
TS - Maint Amort - Bldgs/Impr&En			4,193	4,193	100.0	4,193
TS - Maint Amort - Machinery & E TS - Maint Amort - Infrastructure			195,671 120,714	195,671 120,714	100.0 100.0	193,993 121,302
	0	43,450	320,578	277,128	86.5	319,488
Interest TS - Maint Interest	3,214	50,027	59,644	9,617	16.1	77,216
	3,214	50,027	59,644	9,617	16.1	77,216
TOTAL MAINTENANCE:	99,867	1,041,582	1,886,962	845,380	44.8	1,809,199
	,- - -	, ,- 3-	,,	,	-	,,
CONSTRUCTION Wages & Benefits						
Wages TS - Const Wages/Benefits	10,123	37,787	45,500	7,713	17.0	11,385
	10,123	37,787	45,500	7,713	17.0	11,385
	10,123	37,787	45,500	7,713	17.0	11,385

Report Date 10/03/2024 11:54 AM

Statement of Financial Activities - Detailed

For the Period Ending September 30, 2024

Page 7

Prior year Year To Date Budget % Current Variance total **Professional/Contractual Services** TS - Const. - Contract - Other 19.080 175.922 (175.922)19,080 175,922 0 (175,922)0.0 0 Maintenance, Materials & Supplies TS - Const. - Oil & Gas 30,000 30,000 100.0 0 0 30,000 30,000 100.0 0 **TOTAL CONSTRUCTION:** 29,203 213,709 75,500 (138,209) 183.1-11,385 **SNOW REMOVAL Wages and Benefits** Wages TS - Snow Rem - Municipal Force 12,203 42,600 30,397 71.4 43.850 12,203 42,600 30,397 71.4 43,850 12,203 42,600 43,850 30,397 71.4 Professional/Contractual Services TS - Snow - Contracted Removal 150 0 0 150 0 0 0.0 Maintenance, Materials & Supplies TS - Snow - Oil & Gas 30.000 30.000 100.0 0 0 30,000 30,000 100.0 0 **TOTAL SNOW REMOVAL:** 0 12,203 72,600 60,397 83.2 44,000 **TOTAL TRANSPORTATION** 1,864,584 129,070 1,267,494 2,035,062 767,568 37.7 **ENVIRONMENTAL SERVICES Wages and Benefits** EH - Waste collection - wages 4,016 23,551 25,600 2,049 8.0 19,382 4,016 23,551 25,600 2,049 19,382 8.0 **Professional/Contractual Services** EH - Cont. - REACT annual levy's 35.405 35.405 35.405 EH - Cont. - Waste Collection/Dispo 1,335 2,537 15,000 12,463 83.1 10,286 94.6 EH - Cont. - Pest Control 1.087 20.000 18.913 10.618 EH - Cont. - Weed Control 400 400 100.0 1,335 39,029 70,805 56,309 31.776 44.9 **Capital Expenditures** EH&W - Amort - Machinery & Equip 4.482 3,329 3,329 100.0 EH - Accretion Expense - ARO 2,159 3,329 100.0 0 0 3.329 6.641 **TOTAL ENVIRONMENTAL S** 5,351 62,580 99,734 37,154 37.3 82,332 **PUBLIC HEALTH AND WELFARE SERVICES Wages and Benefits** H&W - Council Indemnity 1,138 8,600 7,462 86.8 6,164 0 6,164 1,138 8,600 7.462 86.8 **Grants and Contributions** H&W - Grants and Contributions 25.000 25.000 25.000 25,000 25,000 25,000 0 0 0.0 **Total PUBLIC HEALTH AND** 0 33,600 7.462 31,164 26.138 22.2 **PLANNING AND DEVELOPMENT SERVICES Wages and Benefits** P&D - Salaries 4,120 23.845 55.400 31.555 57.0 19.921 P&D - Benefits 2.207 3,500 1,293 36.9 2.512 4,120 26,052 58,900 32,848 55.8 22,433 **Professional/Contractual Services** P&D - Cont. - Other Services 1,333 16,455 15,000 (1,455)9.7-7,458 P & D - Cont. - Weir 100.0 500 500 240 P&D - Cont. - Civic Addressing 3,700 1.009 8,484 (4,784)129.3-93,057 11,823 P&D - Buildtech inspections 20,000 830 8,177 40.9 23,376 P&D - Cont. - Advertising 2,887 4,000 1,113 27.8 252 3,172 39.649 43.200 3.551 8.2 124,383

Other

R.M. OF HOODOO

Report Date 10/03/2024 11:54 AM

Statement of Financial Activities - DetailedFor the Period Ending September 30, 2024

	Cirman	Voor To Dota	Dudast	Variana	0/	Prior year
DOD Hallian Lagge Lat Francis	Current	Year To Date	Budget	Variance		total
P&D -Utility Lease Lot Expenses P&D - Utility Lot Lease expenses - (83,350	750 	750 (83,350)	100.0	1,622 4,318
	0	83,350	750	(82,600)	1013.3-	5,940
TOTAL PLANNING AND DE\	7,292	149,051	102,850	(46,201)	44.9-	152,756
RECREATION AND CULTURAL SERVICE Professional/Contractual Services	CES					
R&C - Cont Travel, Meal & Subsis		363	5,700	5,337	93.6	4,813
	0	363	5,700	5,337	93.6	4,813
Grants and Contributions		07.000	7.000	(00.000)	077.0	4.4.700
R&C - Grants and Contributions R&C - Grants - Library/Museum		27,200 16,697	7,200 17,000	(20,000) 303	277.8- 1.8	14,700 15,936
	0	43,897	24,200	(19,697)	81.4-	30,636
Capital Expenditures	· ·	43,037	24,200	(13,037)	01.4-	30,030
R&C - Amort - Machinery & Equipm			9,871	9,871	100.0	9,871
	0	0	9,871	9,871	100.0	9,871
TOTAL RECREATION AND (0	44,260	39,771	(4,489)	11.3-	45,320
UTILITIES						
WATER						
Wages and Benefits	70	4 007	4 400	000	04.0	0.005
UT - Water - Salaries - Cudworth UT - Water - Salaries - Wakaw	79 225	1,097 2,177	1,400 1,400	303 (777)	21.6 55.5-	2,095 4,672
	304	3,274	2,800	(474)	16.9-	6,767
Professional/Contractual Services	304	0,214	2,000	(414)	10.5	0,707
UT - Water - Travel, Meals & Subsis		24	150	126	83.9	148
UT - Water - Conference Fees UT - Water - Water Testing - Cudwo	960	500 7,198	500 12,500	5,302	42.4	11,147
UT - Water - Water Testing - Cudwc	1,046	7,130	13,500	5,618	41.6	12,055
	2,006	15,604	26,650	11,046	41.5	23,350
Utilities	,	·		,		•
UT - Water - Power - Cudworth	114	3,050	3,500	450	12.9	3,115
UT - Water - Power - Wakaw UT - Water - Telephone - Cudworth	196 59	2,182 535	4,500 800	2,318 265	51.5 33.1	4,027 706
UT - Water - Telephone - Wakaw	59 59	535	800	265	33.1	706
	428	6,302	9,600	3,298	34.4	8,554
Maintenance, Materials and Supplies		·	,	,		,
UT - Water - Material/Supply - Cudw		1,583	5,000	3,417	68.3	2,054
UT - Water - Material/Supply - Waka	40	1,613 429	5,250	3,637	69.3	2,076
UT - Water - Public Well-Balone Haı UT - Water - Public Well Ens	48	429 294	1,000	(429) 706	70.6	561 523
UT - Water - Hoodoo Wt Stn-Cudwc		41,478	76,000	34,522	45.4	76,000
UT - Water - Hoodoo Wt Stn-Cudwc		50,336	111,000	60,664	54.7	106,378
Capital Expenditures	48	95,733	198,250	102,517	51.7	187,592
UT - Water - Amort - Machinery & E			1,053	1,053	100.0	1,053
UT - Water - Amort - Infrastructure			17,442	17,442	100.0	17,442
	0	0	18,495	18,495	100.0	18,495
Allowance for Uncollectibles				•		,
UT - Water - Allowance for Uncollec			500	500	100.0	
	0	0	500	500	100.0	0
TOTAL WATER:	2,786	120,913	256,295	135,382	52.8	244,758
SEWER Professional/Contractual Services						
UT - Sewer - Conference Fees			800	800	100.0	
	0	0	800	800	100.0	0
Utilities						-
UT - Sewer - Power - North	52	528 305	1,000	472 405	47.2 50.6	906
UT - Sewer - Power - South	44	395	800	405	50.6	503
Maintenance, Materials and Supplies	96	923	1,800	877	48.7	1,409
UT - Sewer - Lagoon North	569	1,162	1,400	238	17.0	695
UT - Sewer - Lagoon South	398	760	1,400	640	45.7	550

Report Date 10/03/2024 11:54 AM

Administrator Title

R.M. OF HOODOO **Statement of Financial Activities - Detailed**For the Period Ending September 30, 2024

Page 9

						Prior year
_	Current	Year To Date	Budget	Variance		total
_	967	1,922	2,800	878	31.4	1,245
Capital Expenditures						
UT - Sewer - Amort - Infrastructure			26,445	26,445	100.0	26,445
	0	0	26,445	26,445	100.0	26,445
Interest						
UT - Sewer - Interest						24
	0	0	0	0	0.0	24
TOTAL SEWER:	1,063	2,845	31,845	29,000	91.1	29,123
TOTAL UTILITIES:	3,849	123,758	288,140	164,382	57.1	273,881
TOTAL EXPENDITURES:	170,599	2,259,310	3,565,247	1,305,937	36.6	3,384,342
CHANGE IN NET-FINANCIAL ASS	179,001	1,958,028	1,194,796	763,232	63.9	1,285,173
Change in Non-Financial Asse		(4,119)		(4,119)		9,996,998
CHANGE IN NET ASSETS	179,001	1,962,147	1,194,796	767,351	64.2	(8,711,825)
CHANGE IN SURPLUS	179,001	1,962,147	1,194,796	767,351	64.2	(8,711,825)
Certified correct and in accordance with	the records	Presented to counc	il on			
		(Da	ate)			
Administrator Name		Head of Co	ouncil Name			

Head of Council Title

Page 1

Bank Code - AP - AP GENERAL

Payment # Invoice #	Date Vendor Name GL Account	GL Transaction Description	Detail Amount	Payment Amount
29864 September 2024	09/30/2024 Pfeiffer, Ashley 510-490-100 - GG - Maint Offi	·	500.00	500.00
29865 Sept 30/24	09/30/2024 St. Louis C & D 210-215-190 - St. Louis C & D -	Collections- Sept 2024	654.39	654.39
29866 Sept 2024	09/30/2024 St. Paul's R.C.S.S.D. No. 210-210-490 - St. Pauls RCSSD		805.94	805.94
29867 July 1/24	10/07/2024 Agriculture Health & Safe 510-240-100 - GG - Cont Men		781.80	781.80
29868 10756 10777	10/07/2024 Bantle's Service 525-430-110 - PS - Fire - Oil & (525-430-110 - PS - Fire - Oil & (115.00 157.00	115.00 157.00
0000	40/07/0004		Payment Total:	272.00
29869 1-55404	10/07/2024 Borstmayer Parts + Serv 530-410-100 - TS - Maint Shol 110-340-100 - GST Receivable	Shop Supplies	33.63 1.59	
1-55366	900-110-110 - GST Paid 530-420-101 - TS - Maint Rep 110-340-100 - GST Receivable	-	1.59 N 170.70 8.05	L 35.22
1-55417	900-110-110 - GST Paid 530-420-101 - TS - Maint Rep	Both Tax Code Mower parts	8.05 N 327.44	L 178.75
1-55427	110-340-100 - GST Receivable 900-110-110 - GST Paid 530-420-101 - TS - Maint Rep	Both Tax Code	15.45 15.45 N 197.63	L 342.89
1-55308	110-340-100 - GST Receivable 900-110-110 - GST Paid 530-420-101 - TS - Maint Rep	Both Tax Code Both Tax Code 2012 GMC- Healamp bulbs	9.32 9.32 N 32.22	L 206.95
1-55383	110-340-100 - GST Receivable 900-110-110 - GST Paid 530-420-101 - TS - Maint Rep	Both Tax Code Both Tax Code 2012 GMC- oil filter	1.52 1.52 N 13.20	L 33.74
1 00000	110-340-100 - GST Receivable 900-110-110 - GST Paid		0.62 0.62 N	
29870 2024-Sept	10/07/2024 Bylaw Assist Yard Servio 520-260-100 - PS - Police - Byla		Payment Total: 563.75	811.37 563.75
29871	10/07/2024 C73 Fire Truck Mechanic			
1017	525-430-100 - PS - Vehicle/Equi 110-340-100 - GST Receivable 900-110-110 - GST Paid	Both Tax Code	11,441.03 539.67	14 000 70
00070		Both Tax Code	539.67 N	L 11,980.70
29872 10643	10/07/2024 CCASK Construction Co 560-200-170 - P&D - Buildtech ii 110-340-100 - GST Receivable	Permit#24041- V & M Dziac	320.00 16.00	
29873	900-110-110 - GST Paid 10/07/2024 Community Bigway Food	GST Tax Code	16.00 N	L 336.00
00279987	Issued to: 102157277 Sas 510-410-140 - GG - Maint Offi	katchewan Ltd.	6.99	
00281558	510-210-120 - GG - Council - Me 510-410-160 - GG - Maint Stal 510-410-140 - GG - Maint Offi	Council- muffins Creamer	7.49 7.18 17.77	14.48
	110-340-100 - GST Receivable 900-110-110 - GST Paid	Both Tax Code Both Tax Code	0.50 0.50 N	
00279047 00278750 00283003	510-410-140 - GG - Maint Offi 510-410-160 - GG - Maint Stal 510-410-140 - GG - Maint Offi	creamer	6.99 7.36 6.99	6.99 7.36
29874	10/07/2024 Minister of Finance		Payment Total:	61.27
INV2020624252	525-300-140 - PS - Fire - Comm 110-340-100 - GST Receivable	Both Tax Code	2,480.40 117.00	0.507.40
29875	900-110-110 - GST Paid 10/07/2024 Cudworth Prairie Lumbe	Both Tax Code	117.00 N	L 2,597.40
48051	530-410-100 - TS - Maint Sho 110-340-100 - GST Receivable	Grease Both Tax Code	284.00 13.40	
48205	900-110-110 - GST Paid 525-440-100 - PS - Fire - Materi 525-440-115 - PS - Fire - Materi	-	13.40 N 68.90 68.90	L 297.40

R.M. OF HOODOO List of Accounts for Approval Batch: 2024-00081 to 2024-00086

Payment # Invoice #	Date Vendor Name GL Account	GL Transaction Description	Detail Amount	Payment Amount
	110-340-100 - GST Receivable		6.50	
	900-110-110 - GST Paid	Both Tax Code	6.50	NL 144.30
48293	530-410-100 - TS - Maint Sho	electric plug & wire	16.94	
	110-340-100 - GST Receivable	Both Tax Code	0.80	
	900-110-110 - GST Paid	Both Tax Code	0.80	NL 17.74
48296	530-410-100 - TS - Maint Sho		91.44	
	110-340-100 - GST Receivable		4.31	
	900-110-110 - GST Paid	Both Tax Code	4.31	
29876	40/07/2024 Follow Trover		Payment Total:	555.19
Sept 24/24	10/07/2024 Eckert, Trevor 530-430-135 - TS - Maint Balo	Plumbing- water start up/sh	300.00	300.00
29877	10/07/2024 Heritage Sales & Service			
55167	530-420-101 - TS - Maint Rep		325.35	
	110-340-100 - GST Receivable		15.35	NII 040.70
	900-110-110 - GST Paid	Both Tax Code	15.35	NL 340.70
29878	10/07/2024 Integra Tire Cudworth			
24429	530-420-101 - TS - Maint Rep	6175 Tractor- Tire Repair	244.18	
	110-340-100 - GST Receivable		12.21	
	900-110-110 - GST Paid	GST Tax Code	12.21	NL 256.39
29879	10/07/2024 Lackie, Nancy			
Sept 24, 2024	530-430-135 - TS - Maint Balo		1,200.00	1,200.00
29880	10/07/2024 Lake Country Co-Operat			
622786	530-425-110 - TS - Maint Mac	•	379.72	
	525-430-115 - PS - Fire - Oil & (72.36	
	525-430-110 - PS - Fire - Oil & C		233.28	
	110-340-100 - GST Receivable		34.26	NII 740.00
000040	900-110-110 - GST Paid	GST Tax Code	34.26	NL 719.62
622248	525-430-110 - PS - Fire - Oil & (44.15	
	530-425-110 - TS - Maint Mac	·	1,442.84	
	110-340-100 - GST Receivable - 900-110-110 - GST Paid	GST Tax Code GST Tax Code	74.35 74.35	NL 1,561.34
31342243	525-440-100 - PS - Fire - Materi		215.96	INL 1,301.34
31342243	110-340-100 - F S - Fire - Materi		10.19	
	900-110-110 - GST Paid	Both Tax Code	10.19	NL 226.15
31342328	530-410-100 - TS - Maint Sho		61.87	220.10
	110-340-100 - GST Receivable		2.92	
	900-110-110 - GST Paid	Both Tax Code	2.92	NL 64.79
31342301	530-410-100 - TS - Maint Sho	Shop Supplies	57.65	
	110-340-100 - GST Receivable	Both Tax Code	2.72	
	900-110-110 - GST Paid	Both Tax Code	2.72	NL 60.37
31342402	530-410-100 - TS - Maint Sho	· •	352.97	
	110-340-100 - GST Receivable		16.65	
	900-110-110 - GST Paid	Both Tax Code	16.65	NL 369.62
623218	530-425-110 - TS - Maint Mac	•	710.78	
	110-340-100 - GST Receivable		35.53	N.II. 740.04
	900-110-110 - GST Paid	GST Tax Code		NL 746.31
29881	10/07/2024 Madden Bros Electric Inc	c	Payment Total:	3,748.20
1155	510-490-100 - GG - Maint Offi		276.66	
1100	110-340-100 - GST Receivable		13.05	
	900-110-110 - GST Paid	Both Tax Code	13.05	NL 289.71
29882	10/07/2024 Maxie's Excavating			
43437	535-210-140 - TS - Const Con	Rock truck delivery- Cud to	2,814.30	
	110-340-100 - GST Receivable	Both Tax Code	132.76	
	900-110-110 - GST Paid	Both Tax Code	132.76	NL 2,947.06
29883	10/07/2024 Konica Minolta Business	s Sol'ns		
9010130170	510-410-140 - GG - Maint Offi		145.72	
	110-340-100 - GST Receivable	Both Tax Code	6.87	
	900-110-110 - GST Paid	Both Tax Code	6.87	NL 152.59
29884	10/07/2024 Northbound Planning Lt	d.		
IN240419	560-200-110 - P&D - Cont Oth		187.50	
	560-200-110 - P&D - Cont Oth		112.50	
		CCT Toy Code	15.00	
	110-340-100 - GST Receivable			
	900-110-110 - GST Paid	GST Tax Code	15.00	NL 315.00
IN240450		GST Tax Code P & D Gen Consultation		NL 315.00

R.M. OF HOODOO List of Accounts for Approval Batch: 2024-00081 to 2024-00086

GL Account	GL Transaction Description		Payment Amount
900-110-110 - GST Paid	GST Tax Code		
10/07/2024 React Waste Manage	ament	Payment Total:	472.50
-		76.89	76.89
			153.14
	9	Payment Total:	230.03
535-210-140 - TS - Const	Con Clay-Rg Rd 2250-Twp Rds	1,060.00	1,060.00
10/07/2024 SARM Trading Depa	rtment		
530-130-130 - TS - Maint	Ben EHD Benefits- D. Kardos	1,588.36	
		-1,380.46	
			-1,106.94
			NL 161.80
			NL 101.00
		329.76	
900-110-110 - GST Paid	GST Tax Code	329.76 N	NL 6,924.91
530-425-110 - TS - Maint	Mac Biodiesel	9,893.27	
		494.66	
			NL 10,387.93
			11 6 020 92
			NL 6,939.83
	<u> </u>		
900-110-110 - GST Paid	GST Tax Code	74.57 N	NL 1,565.80
510-230-100 - GG - Cont	Insu PSIP Credit	-839.21	-839.21
		Payment Total:	24,034.12
10/07/2024 Sea Hawk			
			NL 737.73
	Bolli Tax Code	33.23 N	NL /3/./3
			3,194.12
			302.30 302.30
			-10.47
200 200 100 100 110	oo. Hamele log in our maje	Payment Total:	3,788.25
10/07/2024 Shupe, Thomas		•	•
530-410-110 - TS-MaintPe	rsor PPE	248.88	
		11.74	
900-110-110 - GST Paid	Both Tax Code	11.74 N	NL 260.62
10/07/2024 Saskatchewan Rese	arch Council		
580-275-105 - UT - Water -	Water Testing- Wakaw	32.25	
		1.61	
			NL 33.86
	-		
			NL 33.86
			V E 00.00
	J	1.61	
900-110-110 - GST Paid	GST Tax Code	1.61 N	NL 33.86
580-275-100 - UT - Water -	Water Testing- Cudworth	32.25	
		1.61	
900-110-110 - GST Paid	GST Tax Code		
10/07/2024 Stowart Foy		Payment Total:	135.44
	- Tra RMAA- Mileage	381 33	
		446.78	
	-	20.33	
	•	26.27	
	=	113.33	
580-230-100 - UT - Water -	Trav Polling- Q2- Wak Wtr Stn	24.80	
	inist Fire mtg w/Melissa- Wak Tc	26.27	
525-110-105 - PS-Fire-Adm 510-210-170 - GG - Admin. 525-110-105 - PS-Fire-Adm	- Tra Ratepayer mtg- Wak Legior	26.27 22.67 35.00	
	900-110-110 - GST Paid 10/07/2024 React Waste Manage 540-200-110 - EH - Cont \ 540-200-110 - EH - Cont \ 540-200-110 - EH - Cont \ 10/07/2024 R.M. Of Three Lakes 535-210-140 - TS - Const \ 10/07/2024 SARM Trading Depa 530-130-130 - TS - Maint 525-110-106 - PS - Fire - Jo 530-130-130 - TS - Maint 510-410-140 - GG - Maint 110-340-100 - GST Receiva 900-110-110 - GST Paid 530-425-110 - TS - Maint 110-340-100 - GST Receiva 900-110-110 - GST Paid 530-425-110 - TS - Maint 110-340-100 - GST Receiva 900-110-110 - GST Paid 530-425-110 - TS - Maint 110-340-100 - GST Receiva 900-110-110 - GST Paid 530-425-110 - TS - Maint 110-340-100 - GST Receiva 900-110-110 - GST Paid 530-425-110 - TS - Maint 110-340-100 - GST Receiva 900-110-110 - GST Paid 530-425-110 - TS - Maint 110-340-100 - GST Receiva 900-110-110 - GST Paid 510-230-100 - TS - Maint 530-260-100 - TS - Maint 10/07/2024 Shupe, Thomas 530-410-110 - GST Paid 580-275-105 - UT - Water - 110-340-100 - GST Receiva 900-110-110 - GST Paid 580-275-100 - UT - Water - 110-340-100 - GST Receiva 900-110-110 - GST Paid 580-275-100 - UT - Water - 110-340-100 - GST Receiva 900-110-110 - GST Paid 580-275-100 - UT - Water - 110-340-100 - GST Receiva 900-110-110 - GST Paid	10/07/2024 React Waste Management 540-200-110 - EH - Cont Wasi 540-200-110 - EH - Cont Wasi 540-200-110 - EH - Cont Wasi Wacasa RV- Bin delivered / Wacasa RV- Aug 20-31 & C 10/07/2024 R.M. Of Three Lakes #400 535-210-140 - TS - Const Con Clay-Rg Rd 2250-Twp Rds 10/07/2024 SARM Trading Department 530-130-130 - TS - Maint Bern 525-110-106 - PS - Fire - Joint F 530-130-130 - TS - Maint Bern 510-410-140 - GG - Maint Offi Office Supplies Both Tax Code GST Tax Code GS	10/07/2024 React Waste Management 540-200-110 - EH - Cont Wast

R.M. OF HOODOO List of Accounts for Approval Batch: 2024-00081 to 2024-00086

Batch: 2024-00081 to 2024-00086 Page 4

		TER CHEQUE		
Payment #	Date Vendor Name			
Invoice #	GL Account	GL Transaction Description		Payment Amount
	530-430-145 - TS - Maint - Resc		35.00	
	510-210-170 - GG - Admin Tra		20.33	
	510-210-170 - GG - Admin Tra 580-230-100 - UT - Water - Trav		117.34 24.80	
	110-340-100 - GST Receivable	_	64.94	
	900-110-110 - GST Receivable	GST Tax Code	64.94 N	NL 1,379.39
	900-110-110 - GS1 Falu	GST Tax Code	04.34 1	NL 1,379.39
29893	10/07/2024 TAXervice			
2422547		Roll 400- 2023 arrears- set	415.00	
	110-340-100 - GST Receivable	GST Tax Code	20.75	
	900-110-110 - GST Paid	GST Tax Code	20.75 N	NL 435.75
2422548	510-260-100 - GG - Cont Tax	Roll 1271- 2023 arrears- se	415.00	
	110-340-100 - GST Receivable	GST Tax Code	20.75	
0.4005.40	900-110-110 - GST Paid	GST Tax Code	20.75	NL 435.75
2422549	510-260-100 - GG - Cont Tax	Roll 1524- 2023 arrears- se	415.00	
	110-340-100 - GST Receivable 900-110-110 - GST Paid	GST Tax Code GST Tax Code	20.75 20.75 N	.II 425.75
2422550	510-260-100 - GG - Cont Tax	Roll 1599- 2023 arrears- se	415.00	NL 435.75
2422330	110-340-100 - GST Receivable	GST Tax Code	20.75	
	900-110-110 - GST Receivable	GST Tax Code	20.75 20.75 N	NL 435.75
2422551	510-260-100 - GG - Cont Tax	Roll 1657- 2023 arrears- se	415.00	NL 455.75
2422001	110-340-100 - GST Receivable	GST Tax Code	20.75	
	900-110-110 - GST Paid	GST Tax Code	20.75 N	NL 435.75
2422552	510-260-100 - GG - Cont Tax	Roll 1793- 2023 arrears- se	415.00	12 100.70
	110-340-100 - GST Receivable	GST Tax Code	20.75	
	900-110-110 - GST Paid	GST Tax Code	20.75 N	NL 435.75
2422553	510-260-100 - GG - Cont Tax	Roll 2104- 2023 arrears- se	415.00	
	110-340-100 - GST Receivable	GST Tax Code	20.75	
	900-110-110 - GST Paid	GST Tax Code	20.75	NL 435.75
2422554	510-260-100 - GG - Cont Tax	Roll 3221- 2023 arrears- se	415.00	
	110-340-100 - GST Receivable	GST Tax Code	20.75	
	900-110-110 - GST Paid	GST Tax Code	20.75	NL 435.75
2422555	510-260-100 - GG - Cont Tax	Roll 3240- 2023 arrears- se	415.00	
	110-340-100 - GST Receivable	GST Tax Code	20.75	
	900-110-110 - GST Paid	GST Tax Code	20.75	NL 435.75
2422556	510-260-100 - GG - Cont Tax		415.00	
	110-340-100 - GST Receivable		20.75	
	900-110-110 - GST Paid	GST Tax Code	20.75	NL 435.75
2422557	510-260-100 - GG - Cont Tax		415.00	
		GST Tax Code	20.75	
0.400550	900-110-110 - GST Paid	GST Tax Code	20.75	NL 435.75
2422558	510-260-100 - GG - Cont Tax		415.00	
	110-340-100 - GST Receivable		20.75 20.75 N	.II 425.75
	900-110-110 - GST Paid	GST Tax Code	Payment Total:	NL 435.75 5,229.00
29894	10/07/2024 Town Of Cudworth		rayınıeni Tolai.	5,229.00
Sept 10/24	510-300-150 - GG - Utility - Offic	Water	296.00	296.00
•	•	vace	230.00	230.00
29895	10/07/2024 Trans-Care			
AI-SO-2696	525-440-100 - PS - Fire - Materi		1,555.57	
	525-440-115 - PS - Fire - Materi		1,555.55	
	110-340-100 - GST Receivable		146.87	
	900-110-110 - GST Paid	Both Tax Code	146.87 N	NL 3,257.99
AI-SO-2762	525-440-100 - PS - Fire - Materi	_	990.28	
	525-440-115 - PS - Fire - Materi	· ·	990.29	
	110-340-100 - GST Receivable	Both Tax Code	93.42	
	900-110-110 - GST Paid	Both Tax Code	93.42 1	
2000	40/07/0004 Wissesses Islands		Payment Total:	5,331.98
29896	10/07/2024 Wiersma, Jelmer	1000/ Handan F415 Comb	26.40	
3506	525-445-100 - PS - Fire - Equipr		26.49	
	110-340-100 - GST Receivable 900-110-110 - GST Paid	Both Tax Code Both Tax Code	1.25 1.25 N	NL 27.74
205832	525-440-100 - PS - Fire - Materi		66.54	NL 21.14
200002	110-340-100 - FS - Fire - Materi	Both Tax Code	2.92	
	900-110-110 - GST Receivable	Both Tax Code	2.92	NL 69.46
202966	525-220-100 - PS - Fire - Travel		23.78	23.78
Aug 15/24		100% Hoodoo-Tanker Gear	25.70	20.70
	110-340-100 - GST Receivable	Both Tax Code	1.21	
	900-110-110 - GST Paid	Both Tax Code	1.21 N	NL 26.91
				147.89
			Payment Total:	141.09

R.M. OF HOODOO List of Accounts for Approval

Batch: 2024-00081 to 2024-00086

		UTER CHEQUE		
Payment # Invoice #	Date Vendor Name GL Account	GL Transaction Description	Detail Amount	Payment Amount
		OTHER		
Payment #	Date Vendor Name			
Invoice # 09-11	GL Account 09/27/2024 MEPP	GL Transaction Description	Detail Amount	Payment Amount
Sept 27/24	510-110-535 - GG - Employee V	Payroll- Sept 27/24	5,664.20	5,664.20
09-12 Sept 30/24	09/30/2024 Collabria 210-100-150 - Collabria Mastero	September purchases	495.77	495.77
09-13	09/30/2024 Horizon School Division			
Sept 2024	Issued to: Minister of Fina 210-210-190 - Horizon SD #48 -		80,456.67	80,456.67
09-14 Sept 13/24	09/30/2024 MEPP 510-110-535 - GG - Employee V	Payroll- Sept 13/24	5,613.74	5,613.74
09-15	09/30/2024 Receiver General		5,2 · 2 · · ·	2,012111
Sept 13/24	510-110-535 - GG - Employee V		10,445.27	10,445.27
Sept 27/24	510-110-535 - GG - Employee V	Payroll remittance- Sept 27/	10,049.54	10,049.54
09-16	09/30/2024 Sask Energy		Payment Total:	20,494.81
Sept 17/24	530-300-120 - TS - Maint Utilit	North Lagoon	47.50	
Copt 11721	110-340-100 - GST Receivable	•	2.38	
	900-110-110 - GST Paid	GST Tax Code	2.38	NL 49.88
Sept 18/24	530-300-120 - TS - Maint Utilit	Wakaw shop	59.12	
	110-340-100 - GST Receivable	GST Tax Code	2.96	
	900-110-110 - GST Paid	GST Tax Code	2.96	NL 62.08
Sept 18, 2024	530-300-120 - TS - Maint Utilit	•	73.37	
	110-340-100 - GST Receivable		3.66	
0+ 00/04	900-110-110 - GST Paid	GST Tax Code	3.66	NL 77.03
Sept 23/24	510-300-150 - GG - Utility - Offic		53.96	
	110-340-100 - GST Receivable 900-110-110 - GST Paid	GST Tax Code GST Tax Code	2.69 2.69	NL 56.65
	900-110-110 - GS1 Falu	GST Tax Code	Payment Total:	245.64
09-17 Sept 30/24	09/30/2024 Sask Municipal Hail Insu 210-230-190 - SK Municipal Hai		16,651.44	16,651.44
09-18	09/30/2024 Sask Power			
2745-0073-4721	585-300-125 - UT - Sewer - Pow	South Lagoon	43.65	
2145-0015-4121	110-340-100 - GST Receivable	•	2.06	
	900-110-110 - GST Paid	Both Tax Code	2.06	NL 45.71
2118-0080-9164	580-300-120 - UT - Water - Pow	Cud Wtr Station	113.89	
	110-340-100 - GST Receivable	GST Tax Code	5.69	
	900-110-110 - GST Paid	GST Tax Code	5.69	NL 119.58
1821-0084-9486	510-300-150 - GG - Utility - Office		169.62	
	110-340-100 - GST Receivable		7.64	
4000 0000 0004	900-110-110 - GST Paid	Both Tax Code	7.64	NL 177.26
1623-0088-9034	580-430-110 - UT - Water - Pub 110-340-100 - GST Receivable		47.73 2.25	
	900-110-110 - GST Receivable	Both Tax Code	2.25	NL 49.98
0732-0091-5239	530-430-135 - TS - Maint Balo		14.71	TVL 45.50
	110-340-100 - GST Receivable	<u> </u>	0.73	
	900-110-110 - GST Paid	GST Tax Code	0.73	NL 15.44
3900-0038-5795	585-300-120 - UT - Sewer - Pow	North Lagoon	52.15	
	110-340-100 - GST Receivable	GST Tax Code	2.46	
	900-110-110 - GST Paid	GST Tax Code	2.46	NL 54.61
3339-0058-9312	580-300-125 - UT - Water - Pow		196.25	
	110-340-100 - GST Receivable		9.82	NI 000.07
0996-0091-2298	900-110-110 - GST Paid 530-300-120 - TS - Maint Utilit	GST Tax Code	9.82 104.16	NL 206.07
0990-0091-2290	110-340-100 - GST Receivable	·	4.69	
	900-110-110 - GST Paid	Both Tax Code	4.69	NL 108.85
2118-0080-9722	530-300-120 - TS - Maint Utilit		54.40	
	110-340-100 - GST Receivable	·	2.45	
	900-110-110 - GST Paid	Both Tax Code	2.45	
			Payment Total:	834.35
09-19	09/30/2024 Sask Tel	~ <i></i>		
Sept 13/24	510-300-140 - GG - Utility - Tele		133.24	
	580-300-140 - UT - Water - Tele		59.04	
	580-300-145 - UT - Water - Tele		59.04	
	110-340-100 - GST Receivable	Doin rax Code	11.85	

OTH	ΙER
-----	-----

Pay		•	OTHER		
	yment #	Date Vendor Name			
	Invoice #	GL Account	GL Transaction Description		Payment Amount
		900-110-110 - GST Paid	Both Tax Code	11.85 NI	_ 263.17
	Sept 23/24	525-110-106 - PS - Fire - Joint F	Cells- FC	66.41	
		530-300-140 - TS - Maint Utilit	Cell- Foreman	66.41	
		525-300-140 - PS - Fire - Comm	Cell- CFD	13.41	
		525-300-145 - PS - Fire - Comm	Cell- WFD	13.41	
		110-340-100 - GST Receivable	Both Tax Code	7.52	
	0 110 0001	900-110-110 - GST Paid	Both Tax Code	7.52 NI	_ 167.16
	Sept 13, 2024	510-300-140 - GG - Utility - Tele	Office- IBC	272.66	
		110-340-100 - GST Receivable	Both Tax Code	12.86	005.50
	0	900-110-110 - GST Paid	Both Tax Code	12.86 NI	_ 285.52
	September 13/2	530-300-140 - TS - Maint Utilit	Wakaw shop	62.79	
		110-340-100 - GST Receivable	Both Tax Code	2.96	05.75
	Cont 12/2024	900-110-110 - GST Paid	Both Tax Code	2.96 NI	_ 65.75
	Sept 13/2024	530-300-140 - TS - Maint Utilit	•	62.79 2.96	
		110-340-100 - GST Receivable	Both Tax Code		CE 7E
		900-110-110 - GST Paid	Both Tax Code	2.96 NI	
09-	20	09/30/2024 SaskWater		Payment Total:	847.35
09-	_	580-275-100 - UT - Water - Water	Tank Fill - Cudworth	831.25	
	SW088117	580-275-100 - 01 - Water - Water - Water	Tank Fill - Cudworth Tank Fill - Wakaw		
			GST Tax Code	916.67	
		110-340-100 - GST Receivable		87.39	4 00E 04
		900-110-110 - GST Paid	GST Tax Code	87.39 NI	_ 1,835.31
09-	21	09/30/2024 WCB			
	Sept 10/24	510-290-100 - GG - Cont Banl	Interest charge Aug 2024	23.08	23.08
				Total Other:	133,162.36
				Total Other.	133,102.30
		DIREC	CT DEPOSIT		
Pav	yment #	Date Vendor Name	3. <u>32.</u> 33		
٠ س	Invoice #	GL Account	GL Transaction Description	Detail Amount	Payment Amount
50	11110100 11	09/30/2024 Altrogge, Gerald	OL Transaction Decemption	Detail Amount	T dymont Amount
•	Sept 13/24	510-110-535 - GG - Employee V	Payroll- Sept 13/24	1,718.36	1,718.36
	Sept 27/24	510-110-535 - GG - Employee V	Payroll- Sept 27/24	1,692.38	1,692.38
	Oop: 21721	are the odd ac Employee t	1 dy10.11 Gopt 2172 1	Payment Total:	3,410.74
51		09/30/2024 Balon, Sydney		r dymont rotal.	0,410.74
٠.	Sept 13/24	510-110-535 - GG - Employee V	Payroll- Sept 13/24	1,503.13	1,503.13
	Sept 27/24	510-110-535 - GG - Employee V	Payroll- Sept 27/24	1,460.95	1,460.95
	Oopt 21721	one the ede of Employee v	Tayron Copt 2772 T	Payment Total:	2,964.08
53		09/30/2024 Doerksen, Michael		r dymont rotal.	2,001.00
00	Sept 13/24	510-110-535 - GG - Employee V	Payroll- Sept 13/24	1,783.38	1,783.38
	Sept 27/24	510-110-535 - GG - Employee V	Payroll- Sept 27/24	1,775.33	1,775.33
	Oopt 21721	one the ede of Employee v	Tayron Copt 2772 T	Payment Total:	3,558.71
54		09/30/2024 Galambos, Terry		. ajo.u . o.a	0,000.7
٠.	Sept 13/24				
	•		Payroll- Sept 13/24	1.872.15	1.872.15
	Sept 27/24	510-110-535 - GG - Employee V	Payroll- Sept 13/24 Payroll- Sept 27/24	1,872.15 1.864.66	1,872.15 1,864.66
	Sept 27/24		Payroll- Sept 13/24 Payroll- Sept 27/24	1,864.66	1,864.66
55	Sept 27/24	510-110-535 - GG - Employee V 510-110-535 - GG - Employee V			
55	·	510-110-535 - GG - Employee V 510-110-535 - GG - Employee V 09/30/2024 Kardos, Dale	Payroll- Sept 27/24	1,864.66 Payment Total:	1,864.66 3,736.81
55	Sept 13/24	510-110-535 - GG - Employee V 510-110-535 - GG - Employee V 09/30/2024 Kardos, Dale 510-110-535 - GG - Employee V	Payroll- Sept 27/24 Payroll- Sept 13/24	1,864.66 Payment Total: 1,548.91	1,864.66 3,736.81 1,548.91
55	·	510-110-535 - GG - Employee V 510-110-535 - GG - Employee V 09/30/2024 Kardos, Dale	Payroll- Sept 27/24	1,864.66 Payment Total: 1,548.91 1,535.15	1,864.66 3,736.81 1,548.91 1,535.15
	Sept 13/24	510-110-535 - GG - Employee V 510-110-535 - GG - Employee V 09/30/2024 Kardos, Dale 510-110-535 - GG - Employee V 510-110-535 - GG - Employee V	Payroll- Sept 27/24 Payroll- Sept 13/24	1,864.66 Payment Total: 1,548.91	1,864.66 3,736.81 1,548.91
55 56	Sept 13/24 Sept 27/24	510-110-535 - GG - Employee V 510-110-535 - GG - Employee V 09/30/2024 Kardos, Dale 510-110-535 - GG - Employee V 510-110-535 - GG - Employee V 09/30/2024 Mazurkewich, Catherine	Payroll- Sept 27/24 Payroll- Sept 13/24 Payroll- Sept 27/24	1,864.66 Payment Total: 1,548.91 1,535.15 Payment Total:	1,864.66 3,736.81 1,548.91 1,535.15 3,084.06
	Sept 13/24 Sept 27/24 Sept 13/24	510-110-535 - GG - Employee V 510-110-535 - GG - Employee V 09/30/2024 Kardos, Dale 510-110-535 - GG - Employee V 510-110-535 - GG - Employee V 09/30/2024 Mazurkewich, Catherine 510-110-535 - GG - Employee V	Payroll- Sept 27/24 Payroll- Sept 13/24 Payroll- Sept 27/24 Payroll- Sept 13/24	1,864.66 Payment Total: 1,548.91 1,535.15 Payment Total: 1,404.96	1,864.66 3,736.81 1,548.91 1,535.15 3,084.06 1,404.96
	Sept 13/24 Sept 27/24	510-110-535 - GG - Employee V 510-110-535 - GG - Employee V 09/30/2024 Kardos, Dale 510-110-535 - GG - Employee V 510-110-535 - GG - Employee V 09/30/2024 Mazurkewich, Catherine	Payroll- Sept 27/24 Payroll- Sept 13/24 Payroll- Sept 27/24	1,864.66 Payment Total: 1,548.91 1,535.15 Payment Total: 1,404.96 1,094.58	1,864.66 3,736.81 1,548.91 1,535.15 3,084.06 1,404.96 1,094.58
56	Sept 13/24 Sept 27/24 Sept 13/24	510-110-535 - GG - Employee V 510-110-535 - GG - Employee V 09/30/2024 Kardos, Dale 510-110-535 - GG - Employee V 510-110-535 - GG - Employee V 09/30/2024 Mazurkewich, Catherine 510-110-535 - GG - Employee V 510-110-535 - GG - Employee V	Payroll- Sept 27/24 Payroll- Sept 13/24 Payroll- Sept 27/24 Payroll- Sept 13/24	1,864.66 Payment Total: 1,548.91 1,535.15 Payment Total: 1,404.96	1,864.66 3,736.81 1,548.91 1,535.15 3,084.06 1,404.96
	Sept 13/24 Sept 27/24 Sept 13/24 Sept 27/24	510-110-535 - GG - Employee V 510-110-535 - GG - Employee V 09/30/2024 Kardos, Dale 510-110-535 - GG - Employee V 510-110-535 - GG - Employee V 09/30/2024 Mazurkewich, Catherine 510-110-535 - GG - Employee V 510-110-535 - GG - Employee V	Payroll- Sept 27/24 Payroll- Sept 13/24 Payroll- Sept 27/24 Payroll- Sept 13/24 Payroll- Sept 27/24	1,864.66 Payment Total: 1,548.91 1,535.15 Payment Total: 1,404.96 1,094.58 Payment Total:	1,864.66 3,736.81 1,548.91 1,535.15 3,084.06 1,404.96 1,094.58 2,499.54
56	Sept 13/24 Sept 27/24 Sept 13/24 Sept 27/24	510-110-535 - GG - Employee V 510-110-535 - GG - Employee V 09/30/2024 Kardos, Dale 510-110-535 - GG - Employee V 510-110-535 - GG - Employee V 09/30/2024 Mazurkewich, Catherine 510-110-535 - GG - Employee V 510-110-535 - GG - Employee V 09/30/2024 Myrheim, Ralph 510-110-535 - GG - Employee V	Payroll- Sept 27/24 Payroll- Sept 13/24 Payroll- Sept 13/24 Payroll- Sept 27/24 Payroll- Sept 27/24	1,864.66 Payment Total: 1,548.91 1,535.15 Payment Total: 1,404.96 1,094.58 Payment Total: 2,843.83	1,864.66 3,736.81 1,548.91 1,535.15 3,084.06 1,404.96 1,094.58 2,499.54 2,843.83
56	Sept 13/24 Sept 27/24 Sept 13/24 Sept 27/24	510-110-535 - GG - Employee V 510-110-535 - GG - Employee V 09/30/2024 Kardos, Dale 510-110-535 - GG - Employee V 510-110-535 - GG - Employee V 09/30/2024 Mazurkewich, Catherine 510-110-535 - GG - Employee V 510-110-535 - GG - Employee V	Payroll- Sept 27/24 Payroll- Sept 13/24 Payroll- Sept 27/24 Payroll- Sept 13/24 Payroll- Sept 27/24	1,864.66 Payment Total: 1,548.91 1,535.15 Payment Total: 1,404.96 1,094.58 Payment Total: 2,843.83 2,843.83	1,864.66 3,736.81 1,548.91 1,535.15 3,084.06 1,404.96 1,094.58 2,499.54 2,843.83 2,843.83
56 57	Sept 13/24 Sept 27/24 Sept 13/24 Sept 27/24	510-110-535 - GG - Employee V 510-110-535 - GG - Employee V 09/30/2024 Kardos, Dale 510-110-535 - GG - Employee V 510-110-535 - GG - Employee V 09/30/2024 Mazurkewich, Catherine 510-110-535 - GG - Employee V 510-110-535 - GG - Employee V 510-110-535 - GG - Employee V 510-110-535 - GG - Employee V	Payroll- Sept 27/24 Payroll- Sept 13/24 Payroll- Sept 13/24 Payroll- Sept 27/24 Payroll- Sept 27/24	1,864.66 Payment Total: 1,548.91 1,535.15 Payment Total: 1,404.96 1,094.58 Payment Total: 2,843.83	1,864.66 3,736.81 1,548.91 1,535.15 3,084.06 1,404.96 1,094.58 2,499.54 2,843.83
56	Sept 13/24 Sept 27/24 Sept 13/24 Sept 27/24 Sept 13/24 Sept 27/24	510-110-535 - GG - Employee V 510-110-535 - GG - Employee V 09/30/2024 Kardos, Dale 510-110-535 - GG - Employee V 510-110-535 - GG - Employee V 09/30/2024 Mazurkewich, Catherine 510-110-535 - GG - Employee V 510-110-535 - GG - Employee V	Payroll- Sept 27/24 Payroll- Sept 13/24 Payroll- Sept 13/24 Payroll- Sept 27/24 Payroll- Sept 13/24 Payroll- Sept 13/24 Payroll- Sept 27/24	1,864.66 Payment Total: 1,548.91 1,535.15 Payment Total: 1,404.96 1,094.58 Payment Total: 2,843.83 2,843.83 Payment Total:	1,864.66 3,736.81 1,548.91 1,535.15 3,084.06 1,404.96 1,094.58 2,499.54 2,843.83 2,843.83 5,687.66
56 57	Sept 13/24 Sept 27/24 Sept 13/24 Sept 27/24 Sept 27/24 Sept 27/24	510-110-535 - GG - Employee V 510-110-535 - GG - Employee V 09/30/2024 Kardos, Dale 510-110-535 - GG - Employee V 510-110-535 - GG - Employee V 09/30/2024 Mazurkewich, Catherine 510-110-535 - GG - Employee V 510-110-535 - GG - Employee V 510-110-535 - GG - Employee V 09/30/2024 Pfeiffer, Ashley 510-110-535 - GG - Employee V	Payroll- Sept 27/24 Payroll- Sept 13/24 Payroll- Sept 13/24 Payroll- Sept 27/24 Payroll- Sept 13/24 Payroll- Sept 27/24 Payroll- Sept 27/24	1,864.66 Payment Total: 1,548.91 1,535.15 Payment Total: 1,404.96 1,094.58 Payment Total: 2,843.83 2,843.83 Payment Total: 1,589.69	1,864.66 3,736.81 1,548.91 1,535.15 3,084.06 1,404.96 1,094.58 2,499.54 2,843.83 2,843.83 5,687.66 1,589.69
56 57	Sept 13/24 Sept 27/24 Sept 13/24 Sept 27/24 Sept 13/24 Sept 27/24	510-110-535 - GG - Employee V 510-110-535 - GG - Employee V 09/30/2024 Kardos, Dale 510-110-535 - GG - Employee V 510-110-535 - GG - Employee V 09/30/2024 Mazurkewich, Catherine 510-110-535 - GG - Employee V 510-110-535 - GG - Employee V	Payroll- Sept 27/24 Payroll- Sept 13/24 Payroll- Sept 13/24 Payroll- Sept 27/24 Payroll- Sept 13/24 Payroll- Sept 13/24 Payroll- Sept 27/24	1,864.66 Payment Total: 1,548.91 1,535.15 Payment Total: 1,404.96 1,094.58 Payment Total: 2,843.83 2,843.83 2,843.83 Payment Total: 1,589.69 1,589.69	1,864.66 3,736.81 1,548.91 1,535.15 3,084.06 1,404.96 1,094.58 2,499.54 2,843.83 2,843.83 5,687.66 1,589.69 1,589.69
56 57 58	Sept 13/24 Sept 27/24 Sept 13/24 Sept 27/24 Sept 27/24 Sept 27/24	510-110-535 - GG - Employee V 510-110-535 - GG - Employee V 09/30/2024 Kardos, Dale 510-110-535 - GG - Employee V 510-110-535 - GG - Employee V 09/30/2024 Mazurkewich, Catherine 510-110-535 - GG - Employee V 510-110-535 - GG - Employee V	Payroll- Sept 27/24 Payroll- Sept 13/24 Payroll- Sept 13/24 Payroll- Sept 27/24 Payroll- Sept 13/24 Payroll- Sept 27/24 Payroll- Sept 27/24	1,864.66 Payment Total: 1,548.91 1,535.15 Payment Total: 1,404.96 1,094.58 Payment Total: 2,843.83 2,843.83 Payment Total: 1,589.69	1,864.66 3,736.81 1,548.91 1,535.15 3,084.06 1,404.96 1,094.58 2,499.54 2,843.83 2,843.83 5,687.66 1,589.69
56 57	Sept 13/24 Sept 27/24 Sept 13/24 Sept 27/24 Sept 27/24 Sept 13/24 Sept 27/24	510-110-535 - GG - Employee V 510-110-535 - GG - Employee V 09/30/2024 Kardos, Dale 510-110-535 - GG - Employee V 510-110-535 - GG - Employee V 09/30/2024 Mazurkewich, Catherine 510-110-535 - GG - Employee V 510-110-535 - GG - Employee V	Payroll- Sept 27/24 Payroll- Sept 13/24 Payroll- Sept 13/24 Payroll- Sept 27/24 Payroll- Sept 13/24 Payroll- Sept 27/24 Payroll- Sept 27/24 Payroll- Sept 13/24 Payroll- Sept 27/24	1,864.66 Payment Total: 1,548.91 1,535.15 Payment Total: 1,404.96 1,094.58 Payment Total: 2,843.83 2,843.83 Payment Total: 1,589.69 1,589.69 Payment Total:	1,864.66 3,736.81 1,548.91 1,535.15 3,084.06 1,404.96 1,094.58 2,499.54 2,843.83 2,843.83 5,687.66 1,589.69 1,589.69 3,179.38
56 57 58	Sept 13/24 Sept 27/24 Sept 13/24 Sept 27/24 Sept 13/24 Sept 27/24 Sept 27/24	510-110-535 - GG - Employee V 510-110-535 - GG - Employee V 09/30/2024 Kardos, Dale 510-110-535 - GG - Employee V 510-110-535 - GG - Employee V 09/30/2024 Mazurkewich, Catherine 510-110-535 - GG - Employee V 510-110-535 - GG - Employee V 510-110-535 - GG - Employee V 510-110-535 - GG - Employee V 09/30/2024 Pfeiffer, Ashley 510-110-535 - GG - Employee V 510-110-535 - GG - Employee V 510-110-535 - GG - Employee V	Payroll- Sept 27/24 Payroll- Sept 13/24 Payroll- Sept 13/24 Payroll- Sept 27/24 Payroll- Sept 13/24 Payroll- Sept 27/24 Payroll- Sept 27/24 Payroll- Sept 27/24 Payroll- Sept 27/24	1,864.66 Payment Total: 1,548.91 1,535.15 Payment Total: 1,404.96 1,094.58 Payment Total: 2,843.83 2,843.83 Payment Total: 1,589.69 1,589.69 Payment Total: 1,786.01	1,864.66 3,736.81 1,548.91 1,535.15 3,084.06 1,404.96 1,094.58 2,499.54 2,843.83 2,843.83 5,687.66 1,589.69 1,589.69 3,179.38 1,786.01
56 57 58	Sept 13/24 Sept 27/24 Sept 13/24 Sept 27/24 Sept 27/24 Sept 13/24 Sept 27/24	510-110-535 - GG - Employee V 510-110-535 - GG - Employee V 09/30/2024 Kardos, Dale 510-110-535 - GG - Employee V 510-110-535 - GG - Employee V 09/30/2024 Mazurkewich, Catherine 510-110-535 - GG - Employee V 510-110-535 - GG - Employee V	Payroll- Sept 27/24 Payroll- Sept 13/24 Payroll- Sept 13/24 Payroll- Sept 27/24 Payroll- Sept 13/24 Payroll- Sept 27/24 Payroll- Sept 27/24 Payroll- Sept 13/24 Payroll- Sept 27/24	1,864.66 Payment Total: 1,548.91 1,535.15 Payment Total: 1,404.96 1,094.58 Payment Total: 2,843.83 2,843.83 Payment Total: 1,589.69 1,589.69 Payment Total: 1,786.01 1,771.15	1,864.66 3,736.81 1,548.91 1,535.15 3,084.06 1,404.96 1,094.58 2,499.54 2,843.83 2,843.83 5,687.66 1,589.69 1,589.69 3,179.38 1,786.01 1,771.15
56 57 58	Sept 13/24 Sept 27/24 Sept 13/24 Sept 27/24 Sept 13/24 Sept 27/24 Sept 27/24	510-110-535 - GG - Employee V 510-110-535 - GG - Employee V 09/30/2024 Kardos, Dale 510-110-535 - GG - Employee V 510-110-535 - GG - Employee V 09/30/2024 Mazurkewich, Catherine 510-110-535 - GG - Employee V 510-110-535 - GG - Employee V 09/30/2024 Myrheim, Ralph 510-110-535 - GG - Employee V 510-110-535 - GG - Employee V 09/30/2024 Pfeiffer, Ashley 510-110-535 - GG - Employee V 510-110-535 - GG - Employee V	Payroll- Sept 27/24 Payroll- Sept 13/24 Payroll- Sept 13/24 Payroll- Sept 27/24 Payroll- Sept 13/24 Payroll- Sept 27/24 Payroll- Sept 27/24 Payroll- Sept 27/24 Payroll- Sept 27/24	1,864.66 Payment Total: 1,548.91 1,535.15 Payment Total: 1,404.96 1,094.58 Payment Total: 2,843.83 2,843.83 Payment Total: 1,589.69 1,589.69 Payment Total: 1,786.01	1,864.66 3,736.81 1,548.91 1,535.15 3,084.06 1,404.96 1,094.58 2,499.54 2,843.83 2,843.83 5,687.66 1,589.69 1,589.69 3,179.38 1,786.01
56 57 58	Sept 13/24 Sept 27/24 Sept 13/24 Sept 27/24 Sept 27/24 Sept 27/24 Sept 27/24 Sept 13/24 Sept 27/24	510-110-535 - GG - Employee V 510-110-535 - GG - Employee V 09/30/2024 Kardos, Dale	Payroll- Sept 27/24 Payroll- Sept 13/24 Payroll- Sept 13/24 Payroll- Sept 27/24 Payroll- Sept 13/24 Payroll- Sept 27/24 Payroll- Sept 13/24 Payroll- Sept 27/24 Payroll- Sept 13/24 Payroll- Sept 27/24	1,864.66 Payment Total: 1,548.91 1,535.15 Payment Total: 1,404.96 1,094.58 Payment Total: 2,843.83 2,843.83 Payment Total: 1,589.69 1,589.69 Payment Total: 1,786.01 1,771.15 Payment Total:	1,864.66 3,736.81 1,548.91 1,535.15 3,084.06 1,404.96 1,094.58 2,499.54 2,843.83 2,843.83 5,687.66 1,589.69 1,589.69 3,179.38 1,786.01 1,771.15 3,557.16
56 57 58	Sept 13/24 Sept 27/24 Sept 13/24 Sept 27/24 Sept 13/24 Sept 27/24 Sept 27/24	510-110-535 - GG - Employee V 510-110-535 - GG - Employee V 09/30/2024 Kardos, Dale 510-110-535 - GG - Employee V 510-110-535 - GG - Employee V 09/30/2024 Mazurkewich, Catherine 510-110-535 - GG - Employee V 510-110-535 - GG - Employee V 09/30/2024 Myrheim, Ralph 510-110-535 - GG - Employee V 510-110-535 - GG - Employee V 09/30/2024 Pfeiffer, Ashley 510-110-535 - GG - Employee V 510-110-535 - GG - Employee V	Payroll- Sept 27/24 Payroll- Sept 13/24 Payroll- Sept 13/24 Payroll- Sept 27/24 Payroll- Sept 13/24 Payroll- Sept 27/24 Payroll- Sept 27/24 Payroll- Sept 27/24 Payroll- Sept 27/24	1,864.66 Payment Total: 1,548.91 1,535.15 Payment Total: 1,404.96 1,094.58 Payment Total: 2,843.83 2,843.83 Payment Total: 1,589.69 1,589.69 Payment Total: 1,786.01 1,771.15	1,864.66 3,736.81 1,548.91 1,535.15 3,084.06 1,404.96 1,094.58 2,499.54 2,843.83 2,843.83 5,687.66 1,589.69 1,589.69 3,179.38 1,786.01 1,771.15

R.M. OF HOODOO List of Accounts for Approval Batch: 2024-00081 to 2024-00086

DIRECT DEPOSIT

Payment #	Date	Vendor Name			
Invoice #	GL A	Account	GL Transaction Description	Detail Amount	Payment Amount
64	09/30/2024	Fontaine, Reanne			
Sept 13/24	510- ⁻	110-535 - GG - Employee V	Payroll- Sept 13/24	1,339.04	1,339.04
Sept 27/24	510- ⁻	110-535 - GG - Employee V	Payroll- Sept 27/24	1,304.98	1,304.98
				Payment Total:	2,644.02
67	09/30/2024	Thompson, Jesse			
Sept 13/24	510- ⁻	110-535 - GG - Employee V	Payroll- Sept 13/24	1,263.52	1,263.52
Sept 27/24	510- ⁻	110-535 - GG - Employee V	Payroll- Sept 27/24	1,583.12	1,583.12
				Payment Total:	2,846.64
87	09/30/2024	Baumann, Ray			
Sept 13/24	510- ⁻	110-535 - GG - Employee V	Payroll- Sept 13/24	2,238.39	2,238.39
Sept 27/24	510- ⁻	110-535 - GG - Employee V	Payroll- Sept 27/24	1,624.82	1,624.82
				Payment Total:	3,863.21
			Tot	al Direct Deposit:	46,718.51
				T-4-1 AD:	050 400 00

Total AP: 252,138.28

R.M. OF HOODOO List of Accounts for Approval Batch: 2024-00081 to 2024-00086

tch: 2024-00081 to 2024-00086 Page 8

Bank Code - CMC - Collabria Mastercard

ONLINE BANKING

	ONLIN	E BANKING		
Payment #	Date Vendor Name			
Invoice #		GL Transaction Description	Detail Amount	Payment Amount
09-14	09/30/2024 1st Stop Auto Parts & Indi	ustrial Supply		
1-172498	530-410-100 - TS - Maint Sho		139.08	
	110-340-100 - GST Receivable	Both Tax Code	6.56	
	900-110-110 - GST Paid	Both Tax Code	6.56	NL 145.64
09-15	09/30/2024 Adobe Pro DC			
2888568277	510-410-140 - GG - Maint Offi	Adobe Pro DC	27.55	
	110-340-100 - GST Receivable		1.30	
		Both Tax Code	1.30	NL 28.85
00.46	00/20/2024 America Consider			
09-16	09/30/2024 Amazon Canada	Engan printer ink	E0 2E	
Sept 13/24		Epson printer ink	59.35 2.80	
	110-340-100 - GST Receivable 900-110-110 - GST Paid	Both Tax Code Both Tax Code	2.80	NL 62.15
Cont 10/24	510-410-140 - GG - Maint Offi			NL 62.13
Sept 19/24		Both Tax Code	25.40 1.20	
				NII OC CC
	900-110-110 - GST Paid	Both Tax Code	1.20 Payment Total:	NL 26.60 88.75
09-17	09/30/2024 Bantle's Service		Fayment Total.	00.73
Sept 25/24	530-420-101 - TS - Maint Rep	WS#1- Relt	56.05	
00pt 20/2+	•	Both Tax Code	2.65	
		Both Tax Code	2.65	NL 58.70
		Both Tax Gode	2.00	30.70
09-18	09/30/2024 Cudworth General Store			
Sept 13/24	510-400-110 - GG - Maint Pos		11.65	
	110-340-100 - GST Receivable		0.58	
		GST Tax Code	0.58	NL 12.23
Sept 13, 2024	510-400-110 - GG - Maint Pos	•	11.65	
	110-340-100 - GST Receivable		0.58	NII 40.00
A 00/04		GST Tax Code	0.58	NL 12.23
Aug 30/24	510-400-110 - GG - Maint Pos		17.99	
	110-340-100 - GST Receivable		0.90	NII 40.00
0105/04		GST Tax Code	0.90	NL 18.89
Sept 25/24	510-400-110 - GG - Maint Pos	-	11.65	
		GST Tax Code	0.58	NII 40.00
	900-110-110 - GST Paid	GST Tax Code	0.58	
09-19	09/30/2024 Cudworth Motor Inn		Payment Total:	55.58
217241		Lunch- Outside employees	113.62	
217241		Both Tax Code	4.63	
	900-110-110 - GST Paid	Both Tax Code	4.63	NL 118.25
	300 110 110 301 1 410			
		Total	Online Banking:	495.77
			Total CMC:	405.77
			Grand Total:	495.77 252,634.05
			Grand Total.	
Certified Correct this	9th day of October, 2024			

Administrator

10.6 List of Accounts for Approval

Reeve



RM OF HOODOO NO. 401 BYLAW 9, 2024

A BYLAW TO AMEND BYLAW 14, 2018 KNOWN AS THE ZONING BYLAW – ZONING DISTRICT MAP

The Council of the Rural Municipality of Hoodoo No. 401 in the Province of Saskatchewarenacts to amend Bylaw 14, 2018 as follows:			
1.	The Zoning District Map attached to and forming part of the Zoning Bylaw is amended by rezoning from CA – Conservation District to LD – Lakeshore Development Distriput of the SW 33-42-26 W2, that being Parcel A within the bold dashed line as shown of the plan of proposed subdivision dated April 11, 2024, and signed by Meridian Survey Ltd., S.L.S. and forms part of the bylaw (Zoning District Map B1).		
2.	This Bylaw shall come into force a Minister of Government Relations.	and take effect upon the date it is approved by the	
	[SEAL]	Reeve	
		Administrator	

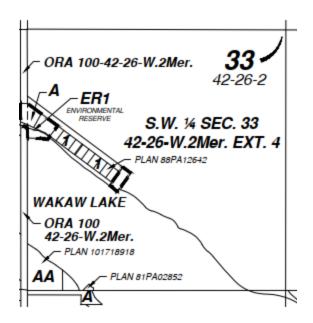
Read a First time this ___ day of ____.

Read a Second time this ___ day of ____.

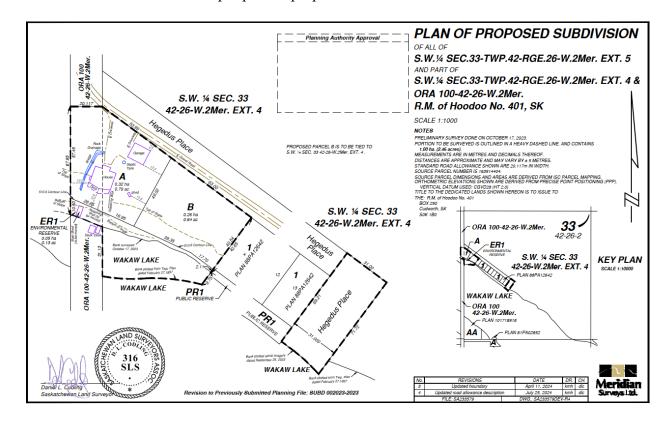
Read a Third time this ___ day of ____.

MAP - BYLAW 9, 2024

The affected land is legally described as part of the SW 33-42-26 W2, **Parcel A**, in bold dashed lines on the map below:



Further detailed as follows as per plan of proposed subdivision:





RURAL MUNICIPALITY OF HOODOO NO. 401

BYLAW NO. 15, 2024

A BYLAW TO REGULATE NOISE

The Council of the Rural Municipality of Hoodoo No. 401, in the Province of Saskatchewan under Section 8 of *The Municipalities Act*, enacts as follows:

1. TITLE

1.1 This bylaw shall be known as the *Noise Bylaw*.

2. PURPOSE

2.1 To protect the health and welfare of people and environment by regulating, preventing, prohibiting, and controlling of loud and excessive noise, or noise which unreasonably disturbs, injures, or endangers the comfort, repose, health, peace or safety of other reasonable persons.

3. GENERAL PROHIBITION

3.1 No person shall make, continue or cause to allow to be made or continued any unreasonably loud or excessive noise likely to disturb any reasonable person within the neighborhood.

4. DOMESTIC NOISES

- 4.1 Between the hours of 11:00 p.m. and 7:00 a.m.:
 - a) No person shall operate or allow to be operated a lawn mower of any kind, a
 rototilling machine of any kind, or any other vehicle or toy driven by an
 internal combustion engine
 - b) No person shall construct, erect, reconstruct, alter, repair or demolish any building, structure or thing, or fill in land, in any manner which sounds unduly disturbs the peace, comfort, repose, quiet, health, rest, tranquility or safety of any other person
- 4.2 During all hours of the day:
 - a) No person who owns, keeps, houses, harbours or allows to stay on their premises a dog, shall allow such dog to bark or howl loudly or excessively which by its sounds unduly disturbs the peace, comfort, repose, quiet, health, rest, tranquility or safety of any other person.

- b) No person shall own, keep house, harbour or allow to stay on their premises any animal or bird, which by its cries or sounds unduly disturbs the peace, comfort, repose, quiet, health, rest, tranquility or safety of any other person.
- c) No person, being the owner or occupier of any premises, shall operate, play, permit, suffer, or allow to be operated or played, any radio, phonograph, record player, tape recorder, television set, musical instrument, or any other apparatus, appliance, devise or machine used for the production or amplification of sound, either in or on private premises in such a manner that the sounds unduly disturbs the peace, comfort, repose, quiet, health, rest, tranquility or safety of any other person.
- d) Where a use of land or activity otherwise lawfully permitted at a location within the Municipality necessarily involves the creation of noise, the person owning, operating, or controlling the activity shall take all reasonable steps to ensure that the noise creation by the said activity is minimized as much as practicable, in all circumstances and shall adhere to any prescribed terms and conditions on any permit issued by the Municipality for the said activity or use of the land.

5. EXEMPTIONS

- 5.1 The provisions of this bylaw shall not apply to:
 - a) persons using air conditioning units or built-in vacuum cleaners vented to the outside;
 - b) the use of any snow clearing machine, including those powered by an engine of any kind;
 - c) the use of fireworks in celebration of a statutory holiday;
 - d) the use of a generator during periods of power outage or other emergencies;
 - e) the performance of work by any person directly associated with an agricultural operation for the purpose of carrying on all activities normally associated with a farming operation including the operation of farming implements;
 - f) the sounding of a general or particular alarm or warning to announce a fire or other emergency or disaster;
 - g) the sounding of police whistles or the sirens or other signaling devices on any vehicle used by the police or fire department or on any ambulance or public service vehicle;
 - h) any sound amplification equipment used by the police, fire department or an ambulance or public services;
 - i) the ringing of bells in churches, religious establishments and schools;
 - j) the use of any apparatus or mechanism for the amplification of the human voice or of music in a public park or any other commodious space in connection with any public election meeting, public celebration, or other lawful public gatherings of a similar nature;
 - work carried on by the Municipality or its agents, contractors, servants or employees, acting within the scope of their agency, contract, or employment, as the case may be;

- the use of any equipment for the repair or maintenance of any public utilities including the public utilities operated by the SaskPower, SaskEnergy and SaskTel; or
- m) any person who has obtained written permission from the Municipality (e.g. special event).

6. VIOLATION

6.1 Whether any person is in violation of the provisions of this bylaw is a question of fact to be determined by the Summary Conviction Court.

7. PENALTIES

- 7.1 Any person who contravenes any provision of this bylaw is guilty of an offence and liable on summary conviction of a fine in an amount not exceeding:
 - a) in the case of an individual, to a fine not exceeding \$10,000 and, in the case of a continuing offence, to a further fine not exceeding \$2,500 for each day during which the offence continues; and
 - b) in the case of a corporation, to a fine not exceeding \$25,000 and, in the case of a continuing offence, to a further fine not exceeding \$2,500 for each day during which the offence continues.
 - c) A violator of this Bylaw, upon being served Notice of Violation, may during regular office hours voluntarily pay the penalty at the Municipal office and may upon payment so provided, that person shall not be liable to prosecution of the offenses and additionally fines are reduced to 50% of the cost stated in this bylaw

8. COMING INTO FORCE

- 8.1 This bylaw shall come into force and take effect on the day of final passing thereof.
- **9.** Bylaw No. 5, 1996, a Bylaw to for the Purpose of Prohibiting, Eliminating, and Abating Noise is repealed.

[SEAL]	Reeve
	Administrator
Read a third time and adopted this day of	
Administrator	